GAM Multistock GAM Asia Focus Equity Bh EUR Hdg Acc

Marketing Material - Data as of 31.03.2024

NAV per share EUR 63.43

Fund description

Investment objective and overview

The fund seeks to achieve long-term capital growth by investing in a concentrated portfolio across Asia ex Japan. The fund focuses on sectors and companies that are deemed important to the local economic activity and which tend to be under-represented in stock market indices. The fund is suitable for long-term oriented investors who wish to participate in an active, unconstrained investment strategy.

Opportunities

The Fund invests in a broadly diversified equity universe and seeks opportunities for returns wherever they exist The Fund gives investors easy access to the emerging markets. Many of these countries may offer attractive potential returns in various asset

classes The objective is to identify the potential investments that, in the Investment manager's opinion, are attractive and could generate positive

opportunities for investors

A highly qualified and experienced management team actively manages the Fund on the basis of a fundamental valuation approach

Risk factors

Capital at Risk: all financial investments involve an element of risk. Therefore, the value of the investment and the income from it will vary and the

Credit Risk / Structured Products: Should the counterparty to a structured note default, the value of those structured notes may be nil. Currency Risk: the value of investments in assets that are denominated in currencies other than the base currency will be affected by changes in the relevant exchange rates which may cause a decline.

Currency Risk - Non Base Currency Share Class: non-base currency share classes may or may not be hedged to the base currency of the Fund. Changes in exchange rates will have an impact on the value of shares in the Fund which are not denominated in the base currency. Where hedging strategies are employed, they may not be fully effective. Equity: investments in equities (directly or indirectly via derivatives) may be subject to significant fluctuations in value

Liquidity Risk: some investments can be difficult to sell quickly which may affect the value of the Fund and, in extreme market conditions, its ability to meet redemption requests Market Risk / Emerging Markets: emerging markets will generally be subject to greater political, market, counterparty and operational risks.

Onshore Renminbl Currency Risk: Currency control decisions made by the Chinese government could affect the value of the fund's investments and could cause the fund to defer or suspend redemptions of its shares.

And could cause the fund to deter of suspend redemptions of its shares. Shanghai-Hong Kong Stock Connect / Shenzhen Connect Risk: The Fund may be investing in China A Shares via the Shanghai - Hong Kong Stock Connect or Shenzhen Connect which may entail additional clearing and settlement, regulatory, operational and counterparty risks. Special Country Risk / China: changes in China's political, social or economic policies may significantly affect the value of the Fund's investments. China's tax law is also applied under policies that may change without notice and with retrospective effect.

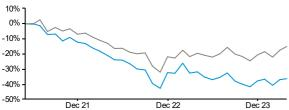
List Not Exhaustive: This list of risk factors is not exhaustive. Please refer to the relevant Fund's Prospectus

Fund performance

Performance in %	Cumulative							Annualised		
	YTD	1M	3M	1Y	3Y	5Y	Since launch	3Y	5Y	Since launch
Fund	0.54	1.04	0.54	-6.69	n.a.	n.a.	-36.57	n.a.	n.a.	-14.25
Benchmark	4.07	2.83	4.07	5.56	n.a.	n.a.	-14.32	n.a.	n.a.	-5.08
Rolling performance										

2019 - 2020	2020 - 2021	2021 - 2022	2022 - 2023	2023 - 2024
n.a.	n.a.	n.a.	-13.56	-6.69
n.a.	n.a.	n.a.	-7.62	5.56
	n.a.	n.a. n.a.	n.a. n.a. n.a.	n.a. n.a. n.a13.56

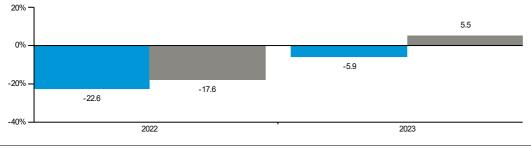
Performance - % Growth



Fund statistics Statistic Annualised standard deviation (%) Beta Correlation

0.95 Sharpe ratio** -0.87 Tracking error (%) 6.08 * Computed since inception **Risk free rate is Average EUR 1 Month Deposit Rate

Calendar year performance in %



Key to charts and tables:

Fund: GAM Asia Focus Equity Bh EUR Hdg Acc Benchmark: MSCI AC Asia ex Japan 100% Hedged in EUR Net Total Return

Past performance is not an indicator of future performance and current or future trends. The performance values refer to the net asset value and are calculated without the commission and costs incurred on issue, redemption or swapping (e.g. transaction and custody costs of the investor). The fund does not include the security of capital which is characteristic of a deposit with a bank or building society. The indications are based on figures denominated in EUR. If this currency is different from the currency of the country in which the investor is resident, the return may increase or decrease as a result of currency fluctuations. Indices cannot be purchased directly

Before subscribing, please read the prospectus and the KIID which are available at www.gam.com or from your distributor.

Investments

Risk profile



Fund facts

Fund management company: GAM (Luxembourg) S A Investment management company: GAM International Management Limited, GAM Investment Management (Switzerland) AG Fund managed by: Jian Shi Cortesi Legal structure: SICAV (LU) - Partie I Domicile: Luxembourg Benchmark: MSCI AC Asia ex Japan 100% Hedged in EUR Net Total Return IA Sector: Asia Pacific Excluding Japan Inception date of the fund: 30.09.2010 Inception date of the class: 12.04.2021 Total fund assets: EUR 80.35 m Base currency of the class: EUR Currency hedging: hedged against base currency Dealing day: Daily Subscriptions (Cut off): Daily (Notice 1 BD 15:00 CET) Redemptions (Cut off): Daily (Notice 1 BD 15:00 CET) Management fee: 1.40% Please see the current fund prospectus for further details on fees and charges Ongoing charge: 2.11%, 31.12.2023 ISIN: LU0982201278 Bloomberg: GAAFEBE LX SEDOL: BG0QZ71 Valoren: 22717769 WKN: A1W7ZU Data sources: RIMES

Contact details

GAM (Luxembourg) S.A. Grand-Rue 25 1661 Luxembourg Tel: +352 26 48 44 01

Fund Benchmark

16.13

n.a.

n.a.

-0.40

n.a.

18.97

1.12

For updates on this fund see www.gam.com. Access may be subject to certain restrictions.

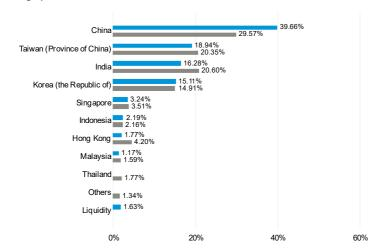
35%

Asset allocation

Top 10 holdings	
Name	% of Fund
Taiwan Semiconductor Manufacturing Co Ltd	9.78
Samsung Electronics Co Ltd	5.27
Reliance Industries Ltd (GDR)	4.10
Tencent Holdings Ltd	4.01
Infosys Ltd (ADR)	3.09
Yuanta Financial Holding Co Ltd	2.83
New Oriental Education & Technology Group Inc	2.75
PICC Property & Casualty Co Ltd	2.72
Wipro Ltd (ADR)	2.51
HDFC Bank Ltd (ADR)	2.44
Total	39.50

Industry breakdown 29.72% Information Technology 27 42% 27 40% Financials 20.24% 15.89% 13.54% Consumer Discretionary 12.51% Communication Services 9.08% 4.10% Energy 3.35% Health Care 2.70% Industrials 7.66% 1.72% Utilities 2.70% 0.97% Consumer Staples Others 7.35% 1.63% Liquidity 0% 15% 30% 5% 10% 20% 25%

Geographic breakdown



Key to charts and tables:

Fund: GAM Asia Focus Equity Bh EUR Hdg Acc Benchmark: MSCI AC Asia ex Japan 100% Hedged in EUR Net Total Return

Allocations and holdings are subject to change. Geographic breakdown is classified using country of risk. Past performance is not an indicator of future performance and current or future trends.

Glossary

Ongoing charge: the ongoing charge is a measure of the annual expenses incurred by a fund and is expressed as a percentage. It allows an accurate comparison of the costs of funds from different companies to be made.

companies to be indue. **Risk rating:** The summary risk indicator is a combination of a market risk measure and credit risk measure. The market risk measure is based on an annualized volatility measure , calculated over the last 5 years of history if available. Where 5 years' performance history is not available the data is supplemented by proxy fund, benchmark data or a simulated historical series as appropriate. This profile is determined using historical data, as such may not be a reliable indication for the future risk profile. The credit risk measure is assessing credit and concentration risk within the portfolio. The indicators are not guaranteed and may shift over time. The lowest category does not mean 'risk free'.

Important legal information

Source: GAM, unless otherwise stated, (Where applicable and, unless otherwise noted, performance is shown net of fees, on a NAV to NAV basis). GAM has not independently verified the information from other sources and GAM gives no assurance, zery perseed or implied, as to whether such information is accurate, true or complet. This document is not intended for distribution to use by persons or entities with the intermediary. Nothing contained the renic nonstitutes is investment, legal, tax or other advice, nor is it to be solely relied on in making an investment or other decision. This document in this document is solely with the intermediary. Nothing contained therein constitutes is investment, legal, tax or other advice, nor is it to be solely relied on in making an and the price will depend on fluctuations in financial markets outside GAM's control. As a result an investor may not get back the amount invested. Past performance is not indicative of future performance and reference to a security is not a recommendation to buy or sell that security. Allocations and holdings are subject to change. The price of shares may go down as well as alter cosulting an independent finance and tax specials. The legal document prospectus, well as after cosulting an independent finance and tax specials. The legal document prospectus, well as after cosulting an independent finance and tax specials. The legal document can be obtained in hard cogny and free of charge from the addresses indicated below. Some of the sub-funds may not be registred offse at 31, Accordingly, such shares may not be offser. Shares of the fund haves not use and subsceptions will only the secreted under the US investment Lompany Act of 1940, as amended (the "Company Act"). Accordingly, such shares may not be offserd. Sold or distributed in the US investment Lompany will waitable charge from the addresses indicated below. Some of the sub-funds and authorised by the CSSF as a UCTSF undin accordance with be forely exployed. The legal documents in a supplet to

GAM Investments

ww.gam.com.LIECHTENSTEIN: The legal documents in English and the KIID in German, can be obtained free of charge from the paying agent Liechtenstein LGT Bank AG, Herrengasse 12, FL-9490 Vaduz or on the internet at www.gam.com.LITHUANIA: The English version of the prospectus and the Lithuanian version of the KIID can be obtained free of charge, from the authorized representative: Swedbank AB, Konstitucijos pr. 20A, LT - 03502 Vinius or at www.gam.com.LUXEMBOURG: The legal documents in English can be obtained free of charge, on the M (Luxembourg) SA or on the internet at www.gam.com.NETHERLANDS: The English version of the prospectus and the Dutch version of the KIID can be obtained free of charge, on the internet at www.gam.com SPAIN: The legal documents can be obtained free of charge, from the Paying Agent in Spain, ATL 12 Capital Inversiones AV., SA., Montablab 9, 28014 Madrid or on the internet at www.gam.com.SWITZERLAND: The legal documents can be obtained in German, free of charge, from the Swiss Representative: Came Global Frued Managers (Schweiz) AG, Beethovenstrasse 48, CH+8002 zurich or on the internet at www.gam.com.SWITZERLAND: The legal documents can be obtained in German, free of charge, from the Swiss Representative: Came Global Frued Managers (Schweiz) AG, Beethovenstrasse 48, CH+8002 zurich or on the internet at www.gam.com.SWITZERLAND: The legal documents can be obtained in German, free of charge, from the Swiss Representative: Came Global Frued Managers (Schweiz) AG, Beethovenstrasse 48, CH+8002 zurich or on the internet at www.gam.com. SWITZERLAND: The legal documents can be obtained free of charge, on the second Schweiz AG (authorised and regulated by the FCA) or on the internet at www.gam.com. Investments in the funds are not prosteed and regulated by the FCA) or on the internet at www.gam.com. Investments in the funds are not prosteed and regulated by the FCA) or on the internet at www.gam.com. Investors (as defined in the Securities and Futures Ordinance (Cap 287)) only. JAPAN: In Japan, the