

HSBC Global Investment Funds

GLOBAL EQUITY SUSTAINABLE HEALTHCARE

Monthly report 31 March 2024 | Share class ACOEUR



Investment objective

The Fund aims to provide long term capital growth and income by investing in a portfolio of shares of companies that may benefit from increasingly constrained healthcare budgets anywhere in the world.



Investment strategy

In normal market conditions, the Fund will invest at least 80% in shares (or securities similar to shares) of companies of any size, with at least two thirds of their revenues derived from healthcare related activities, and that are based in, or carry out the larger part of their business activities in developed and emerging markets. The Fund will invest in shares of companies with revenue exposure to Sustainable Healthcare Themes and Products. The Fund will not invest in shares of companies which have material exposure, exceeding a revenue exposure threshold, to specific Excluded Activities which will not be higher than 30% of the relevant company's total revenue. The Fund may invest in money market instruments, deposits and cash, and may invest up to 10% in other funds. The Fund can invest up to 40% in China A and China B-shares. For China A-shares, up to 20% through the Shanghai-Hong Kong Stock Connect and/or the Shenzhen-Hong Kong Stock Connect, and up to 20% in CAAPs. See the Prospectus for a full description of the investment objectives and derivative usage.



Main risks

- The Fund's unit value can go up as well as down, and any capital invested in the Fund may be at risk.
- The value of investible securities can change over time due to a wide variety of factors, including but not limited to: political and economic news, government policy, changes in demographics, cultures and populations, natural or human-caused disasters etc.
- The Fund may be concentrated in a limited number of securities, economic sectors and/or countries and as a result, may be more volatile and have a greater risk of loss than more broadly diversified funds.

Share class details

Key metrics	
NAV per share	EUR 10.00
Performance 1 month	3.83%
Fund facts	
UCITS V compliant	Yes
Dividend treatment	Acc
Dealing frequency	Daily
Valuation time	17:00 Luxembourg
Share class base currency	EUR
Domicile	Luxembourg
Inception date	28 July 2021
Fund size	USD 302,248,142
Managers	Michael Schroter
	Nathalie Flury
Fees and expenses	
Minimum initial	USD 5,000

investment¹
Ongoing charge figure²

Codes

ISIN

LU2324358014

Bloomberg ticker

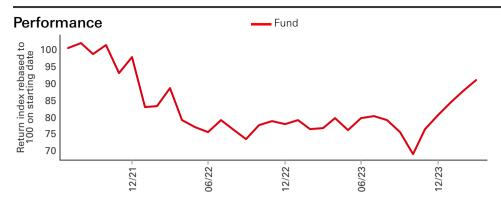
*Please note that initial minimum subscription may vary across different distributors

*Ongoing Charges Figure is based on expenses

over a year. The figure includes annual management charge but not the transaction costs. Such figures may vary from time to time.

Past performance does not predict future returns. The figures are calculated in the share class base currency, dividend reinvested, net of fees.

This is a marketing communication. Please refer to the prospectus and to the KIID before making any final investment decisions. For definition of terms, please refer to the Glossary QR code and Prospectus. Source: HSBC Asset Management, data as at 31 March 2024



Performance (%)	YTD	1 month	3 months	6 months	1 year	3 years ann	5 years ann	ann
ACOEUR	13.00	3.83	13.00	20.53	18.52			-3.51
			31/0	3/23-	31/03/22-	31/03/21-	31/03/20-	31/03/19-
Rolling performance (%)			31/0	3/24	31/03/23	31/03/22	31/03/21	31/03/20

18.52

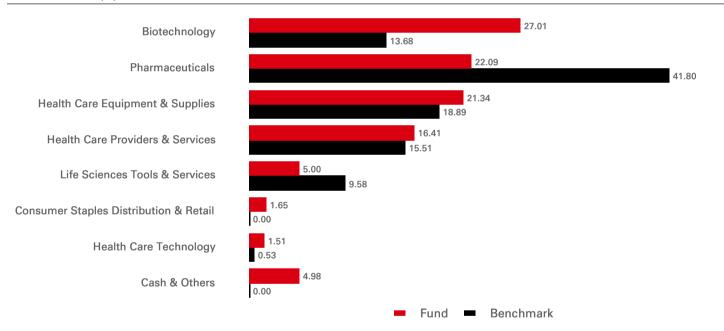
Since inception

Equity characteristics	Fund	Benchmark	3-Year Risk Measures	ACOEUR	Benchmark
No. of holdings ex cash	42	135	Volatility		
Average market cap (USD Mil)	156.495	233.251	Beta		

-13.18

Sector allocation (%)

ACOEUR




Past performance does not predict future returns. The figures are calculated in the share class base currency, dividend reinvested, net

The benchmark data is that of the reference benchmark of the fund, as this data is calculated at fund level rather than share class level. The reference benchmark of the fund is 100% MSCI World Health Care Index (USD)

Source: HSBC Asset Management, data as at 31 March 2024

Geographical allocation (%)



Top 10 holdings	Sector	Weight (%)
ELI LILLY & CO	Pharmaceuticals	7.31
NOVO NORDISK A/S-B	Pharmaceuticals	4.64
TENET HEALTHCARE CORP	Health Care Providers and Services	4.01
UNITEDHEALTH GROUP INC	Health Care Providers and Services	3.89
MCKESSON CORP	Health Care Providers and Services	3.48
MERCK & CO. INC.	Pharmaceuticals	3.47
VERTEX PHARMACEUTICALS INC	Biotechnology	3.26
BOSTON SCIENTIFIC CORP	Health Care Equipment and Supplies	3.10
NEUROCRINE BIOSCIENCES INC	Biotechnology	2.84
DEXCOM INC	Health Care Equipment and Supplies	2.79

Monthly performance commentary

At country level, stock selection was positive for the month. Positive performance came from USA and Switzerland, though this was offset by negative attribution in Denmark and Germany.

USA Health Care security, TENET HEALTCHARE CORP with total effect 0.42% is the top contributor. Additionally, USA Health Care security, DEXCOM INC was the second largest contributor with total effect 0.36%. USA Health Care security, INSPIRE MEDICAL SYSTEMS INC also contributed with total effect 0.27%.

On the other side, detractors included USA Health Care security ROVIANT SCIENCES LTD with total effect -0.19%, USA Health Care holding, TRANSMEDICS GROUP INC with total effect -0.17%, and USA Health Care holding, R1 RCM INC with total effect -0.16%.

During this period, we opened positions in REVOLUTION MEDICINES INC. On the other hand we closed no positions.

Country allocation effects are residual to stock selection. At a country level, effects were positive, given an underweight exposure to Japan.

The stocks mentioned are for illustrative purposes only and are not investment advice, investments have risks. Source: HSBC Asset Management, data as at 31 March 2024

HSBC Global Investment Funds GLOBAL EQUITY SUSTAINABLE HEALTHCARE

Monthly report 31 March 2024 | Share class ACOEUR

Risk disclosures

- Investment Leverage occurs when the economic exposure is greater than the amount invested, such as when derivatives are used. A Fund that employs leverage may experience greater gains and/or losses due to the amplification effect from a movement in the price of the reference source.
- · Where overseas investments are held the rate of currency exchange may cause the value of such investments to go down as well as up.
- Further information on the potential risks can be found in the Key Information Document (KID) and/or the Prospectus or Offering Memorandum.

Follow us on:



HSBC Asset Management

For more information please contact us at Tel: +34 91 456 69 79. Website:

www.assetmanagement.hsbc.es





Index disclaimer

Source: MSCI. The MSCI information may only be used for your internal use, may not be reproduced or redisseminated in any form and may not be used as a basis for or a component of any financial instruments or products or indices. None of the MSCI information is intended to constitute investment advice or a recommendation to make (or refrain from making) any kind of investment decision and may not be relied on as such. Historical data and analysis should not be taken as an indication or guarantee of any future performance analysis, forecast or prediction. The MSCI information is provided on an "as is" basis and the user of this information assumes the entire risk of any use made of this information. MSCI, each of its affiliates and each other person involved in or related to compiling, computing or creating any MSCI information (collectively, the "MSCI Parties") expressly disclaims all warranties (including, without limitation, any warranties of originality, accuracy, completeness, timeliness, noninfringement, merchantability and fitness for a particular purpose) with respect to this information. Without limiting any of the foregoing, in no event shall any MSCI Party have any liability for any direct, indirect, special, incidental, punitive, consequential (including, without limitation, lost profits) or any other damages. (www.msci.com)

Benchmark disclosure

The Investment Advisor will use its discretion to invest in securities not included in the reference benchmark based on active investment management strategies and specific investment opportunities. It is foreseen that the reference benchmark will not be used as a universe from which to select securities.

Source: HSBC Asset Management, data as at 31 March 2024 For Professional investors only. Not for further distribution.

Monthly report 31 March 2024 | Share class ACOEUR

Important information

The material contained herein is for marketing purposes and is for your information only. This document is not contractually binding nor are we required to provide this to you by any legislative provision. It does not constitute legal, tax or investment advice or a recommendation to any reader of this material to buy or sell investments. You must not, therefore, rely on the content of this document when making any investment decisions. This document is distributed in France, Italy, Spain and Sweden by HSBC Asset Management (France) and is only intended for professional investors as defined by MIFID, in Switzerland by HSBC Asset Management (Switzerland) AG and is only intended for qualified investors in the meaning of Art. 10 para 3 (CISA).

The information contained herein is subject to change without notice.

The material contained herein is for information purposes only and does not constitute investment advice or a recommendation to any reader of this material to buy or sell investments. Care has been taken to ensure the accuracy of this document, but HSBC Asset Management accepts no responsibility for any errors or omissions contained herein. The information contained herein is subject to change without notice. All non-authorised reproduction or use of this commentary and analysis will be the responsibility of the user and will be likely to lead to legal proceedings. This document has no contractual value and is not by any means intended as a solicitation, nor a recommendation for the purchase or sale of any financial instrument in any jurisdiction in which such an offer is not lawful. The commentary and analysis presented in this document reflect the opinion of HSBC Asset Management on the markets, according to the information available to date. They do not constitute any kind of commitment from HSBC Asset Management. Consequently, HSBC Asset Management will not be held responsible for any investment or disinvestment decision taken on the basis of the commentary and/or analysis in this document. All data from HSBC Asset Management unless otherwise specified. Any third party information has been obtained from sources we believe to be reliable, but which we have not independently verified.

The fund is a sub-fund of HSBC Global Investment Funds, a Luxembourg domiciled SICAV. UK based investors are advised they may not be afforded some of the protections conveyed by the provisions of the Financial Services and Markets Act (2000), (the Act). The company is recognised in the UK by the Financial Conduct Authority under section 264 of the Act. The shares in the company have not been and will not be offered for sale or sold in the United States of America, its territories or possessions and all areas subject to its jurisdiction, or to United States Persons. All applications are made on the basis of the Prospectus, Key Investor Document (KID), Supplementary Information Document (SID) and most recent annual and semi-annual reports, which can be obtained upon request free of charge from HSBC Global Asset Management (UK) Limited, 8 Canada Square, Canary Wharf, London E14 5HQ UK; the local distributors or from our website (see below). Investors and potential investors should read and note the risk warnings in the Prospectus, KID and additionally, in the case of retail clients, the information contained in the supporting SID.

Further information about the Company including the Prospectus, the most recent annual and semi-annual reports of the Company and the latest share prices, may be obtained free of charge, in English, from the Registrar and Transfer Agent by emailing amgtransferagency@lu.hsbc.com , or by visiting www.global.assetmanagement.hsbc.com.

The most recent Prospectus is available in English and German. Key Information Document (PRIIPs KID) are available in the local language where they are registered.

Please note that funds included in this material may be covered by regulations outside of the European Economic Area (The EEA). Local regulations may vary, and can potentially impact your right to funds.

HSBC Asset Management is the brand name for the asset management business of HSBC Group. The above document has been produced by HSBC Asset Management (France) and has been approved for distribution/issue by the following entities:

In France by HSBC Asset Management (France), a Portfolio Management Company authorised by the French regulatory authority AMF (no. GP99026); in Italy and Spain through the Milan and Madrid branches of HSBC Asset Management (France), regulated by Banca d'Italia and Commissione Nazionale per le Società e la Borsa (Consob) in Italy, and the Comisión Nacional del Mercado de Valores (CNMV) in Spain. In Sweden, through the Stockholm branch of HSBC Asset Management (France), regulated by the Swedish Financial Supervisory Authority Finansinspektionen).

HSBC Asset Management (France) - 421 345 489 RCS Nanterre. Portfolio management company authorised by the French regulatory authority AMF (no. GP99026) with capital of 8.050.320 euros. Postal address: 75419 Paris cedex 08, France. Offices: Immeuble Coeur Défense, 110, esplanade du Général Charles de Gaulle, 92400 Courbevoie - La Défense 4. (Website: www.assetmanagement.hsbc.es).

HSBC Asset Management (Switzerland) AG, Gartenstrasse 26, P.O. Box, CH-8027 Zurich, Switzerland. (Website: www.assetmanagement.hsbc.com/ch)

Copyright © 2024. HSBC Asset Management (France). All rights reserved

Further Information can be found in the prospectus.

Term: The management company cannot terminate the Fund unilaterally. The Board of Directors may furthermore decide to liquidate the Fund in certain circumstances set out in the prospect us and articles of incorporation of the Fund. Further additional and complete information (including but not limited to) investor rights, costs and charges, please refer to the prospectus.

Detailed information for article 8 and 9 sustainable investment products, as categorised under the Sustainable Finance Disclosure Regulation (SFDR), including; description of the environmental or social characteristics or the sustainable investment objective; methodologies used to assess, measure and monitor the environmental or social characteristics and the impact of the selected sustainable investments and; objectives and benchmark information, can be found at: https://www.assetmanagement.hsbc.co.uk/en/intermediary/investment-expertise/sustainable-investments/sustainable-investment-product-offering

Source: HSBC Asset Management, data as at 31 March 2024 For Professional investors only. Not for further distribution.