State Street Global Advisors Luxembourg SICAV **STATE STREET** GLOBAL State Street Sustainable Climate Euro Corporate Bond Fund

Share Class

[S] Institutional Investors

Fund Objective

The objective of the Fund is to generate capital growth over the long term through investment in the fixed-rate, investment grade, Euro-denominated corporate bond market.

31 December 2023

Investment Strategy

The investment policy of the Fund is to invest in companies bonds which exhibit lower carbon emissions in the way of current emissions and future emissions (measured by fossil fuel reserves), green labelled bonds and climate-aligned issuers bonds and corporate bond securities issued by companies that are better positioned for the physical risks posed by climate change while screening out securities based on an assessment of their adherence to ESG criteria (i.e. international norms in relation to environmental protection, human rights, labour standards, anticorruption, controversial weapons and tobacco).

The Investment Manager, on behalf of the Fund, will invest actively using the Sustainable Climate Corporate Bond Strategy as further described in the "Investment Strategies" section of the Prospectus.

The performance of the Fund will be measured against the Bloomberg Euro Aggregate Corporate Bond Index.

Benchmark

Bloomberg Euro Aggregate Corporate Bond Index

Structure

Investment Company

UCITS Compliant

Domicile

Luxembourg

Fund Facts

Paid to the fund	N/A	Up to 2%	
Charge	Subscription	Redemption	
Management Fees Actual TER	0.15% 0.25%		
Minimum Subsequent Investment	EUR 1,000,000.00		
Minimum Initial Investment	EUR 125,000,000.00		
Redemption	0.00%		
Subscription	0.35%		
Swing Factor ¹			
Valuation	Daily market close		
Notification Deadline	DD 11:00AM CET time		
Settlement	Redemption Settlement Cycle, DD+2; Subscription Settlement Cycle, DD+2		
Zone	Economic Monetary Union/ Eurozone		
Investment Style	Smart Beta		
SFDR Fund Classification	SFDR - Article 8		
Inception Date	20 May 2021		
Net Assets(millions)	276.74 EUR as of 29 December 2023		
Currency	EUR		
NAV	9.30 EUR as of 29 December 2023		
ISIN	LU2280216016		

Performance

Annualised	Benchmark	Fund Gross	Difference	Fund Net	Difference
1 Year (%)	8.19	8.37	0.18	8.15	-0.04
3 Year (%)	-	-	-	-	-
5 Year (%)	-	-	-	-	-
Since Inception (%)	-2.52	-2.49	0.03	-2.75	-0.23
Cumulative					
1 Month (%)	2.73	2.77	0.04	2.40	-0.33
3 Month (%)	5.52	5.63	0.12	5.60	0.08
1 Year (%)	8.19	8.37	0.18	8.15	-0.04
3 Year (%)	-	-	-	-	-
5 Year (%)	-	-	-	-	-
Since Inception (%)	-6.46	-6.38	0.07	-7.04	-0.58
Calendar					
2023 (year to date)	8.19	8.37	0.18	8.15	-0.04
2022	-13.65	-13.87	-0.22	-14.08	-0.44
2021	0.13	0.29	0.17	0.05	-0.08

Past performance is not a reliable indicator of future performance.

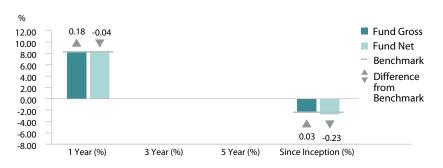
Investing involves risk including the risk of loss of capital. The performance figures contained herein are provided on a gross and net of fees basis. Gross of fees do not reflect the deduction of advisory or other fees which could reduce the return. Index returns reflect capital gains and losses, income, and the reinvestment of dividends. The performance includes the reinvestment of dividends and other corporate earnings and is calculated in the currency stated in the Fund Facts. Calendar year inception performance returns will be partial for the year where the inception date for either the Fund in question or the historic performance-linked Fund (whichever is the earliest) falls within that period.

The calculation method for value added returns may show rounding differences. When the Fund is closed according to its official Net Asset Value (NAV) calendar but, nonetheless, a significant portion of the underlying security prices can be determined, a Technical NAV is calculated. Past Performance indicated herein has therefore been calculated using a Technical NAV when required, as well as the official NAV of the Fund as at each other business day for the relevant period.

Previous to 1 December 2021, this Fund's Benchmark was the Bloomberg Barclays Euro-Aggregate Corporate Bond Index.

Source: SSGA All data is as at 31/12/2023

Annualised Performance



Fund Characteristics

	i ullu	Deneminark
Number of Issues*	1,478	3,588
Average Yield To Worst (%)	3.50	3.52
Yield to Maturity (%)	3.51	3.52
Current Yield (%)	2.08	2.24
Average Coupon (%)	2.05	2.21
Option Adjusted Spread (bps)	137.14	137.69
Effective Duration (Years)	4.39	4.41
Average Maturity (Years)	4.88	4.94
Effective Convexity	0.29	0.29
Average Credit Rating Quality	BAA1	BAA1
Ratios		3 Years
Standard Deviation (%)		-
Tracking Error (%)		-
Beta		-

Fund

Benchmark

* Number of Issues quoted for the Fund may include Cash related items.

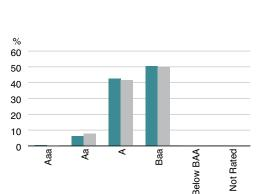
1 Indicative as at the date of this factsheet and is subject to change

State Street Sustainable Climate Euro Corporate Bond Fund

Country Allocation Fund Benchmark (%) (%) United States 20.50 20.15 France 16.90 20.79 Germany 15.90 14.01 United Kingdom 7.85 8.26 7.49 6.03 Spain Netherlands 6.05 5.59 4.32 5.16 Italy 3.89 3.13 Sweden 1.59 Japan 1.76 1 80 Belgium 13.21 13.47 Other Total 100.00 100.00

Allocation	Fund (%)	Benchmark (%)
Aaa	0.59	0.28
Aa	6.25	7.83
A	42.66	41.63
Ваа	50.47	50.26
Below BAA	0.03	-
Not Rated	-	0.00
Total	100.00	100.00

Sector Allocation	Fund (%)	Benchmark (%)
Corporate - Finance	48.71	43.29
Corporate - Industrial	43.20	48.77
Corporate - Utility	7.72	7.94
Cash	0.37	-
Total	100.00	100.00



For More Information

Visit our website www. ssga.com or contact your representative SSGA office.

SSGA Belgium +32 (0) 2 663 2016

SSGA France +33 (0) 1 44 45 40 48

SSGA Germany

+49 (0) 89 55878 999

SSGA Ireland +353 (1) 776 3188 / +353 (1) 776 3029

SSGA Italy +39 02 3206 6121

SSGA Middle East & Africa

+971 2 245 9000 SSGA Netherlands

+31 (0) 20 718 1701

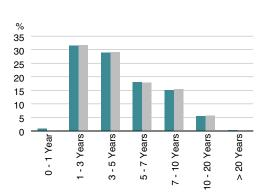
SSGA Switzerland

+41 (0) 44 245 7099

SSGA United Kingdom

+44 (0) 20 3395 2333

Maturity Allocation	Fund (%)	Benchmark (%)
0 - 1 Year	0.92	-
1 - 3 Years	31.50	31.64
3 - 5 Years	28.86	29.04
5 - 7 Years	17.91	17.90
7 - 10 Years	15.05	15.38
10 - 20 Years	5.42	5.70
> 20 Years	0.33	0.33



Source: SSGA

Characteristics, Credit Rating Exposure Allocation, country allocations and sectors shown are as of the date indicated at the top of this factsheet and are subject to change. Within Country Allocation, 'Other' denotes the consolidation of any countries which are not already included in the Fund's top 10. Credit quality rating is based on an average of Moody's, S&P, and Fitch.

PLEASE NOTE THAT FULL DETAILS OF UNDERLYING FUND HOLDINGS CAN BE FOUND ON WWW.SSGA.COM

Development

Marketing Communication - General Access. Professional Clients Only.

This material is for your private information. The information provided does not constitute investment advice as such term is defined under the Markets in Financial Instruments Directive (2014/65/EU) or applicable Swiss regulation and it should not be relied on as such. There is no representation or warranty as to the accuracy of the information and State Street shall have no liability for decisions based on such information.

Please refer to the Fund's latest Key Information Document (KID)/Key Investor Information Document (KIID) and Prospectus before making any final investment decision. The latest English version of the prospectus and the KID/KIID can be found at www.ssga.com. A summary of investor rights can be found here: https://www.ssga.com/ library-content/products/fund-docs/summary-of-investor-rights/ssga-investors-rights-summary-template-non-etf-Lux.pdf Note that the Management Company may decide to terminate the arrangements made for marketing and proceed with de-notification in compliance with Article 93a of Directive 2009/65/EC.

This communication is directed at professional clients (this includes Eligible Counterparties) who are deemed both Knowledgeable and Experienced in matters relating to investments.

The information contained in this communication is not a research recommendation or 'investment research' and is classified as a 'Marketing Communication' in accordance with the Markets in Financial Instruments Directive (2014/65/EU) or applicable Swiss regulation. This means that this marketing communication (a) has not been prepared in accordance with legal requirements designed to promote the independence of investment research (b) is not subject to any prohibition on dealing ahead of the dissemination of investment research. "Bloomberg®" and all Bloomberg Indices are service marks of Bloomberg Finance L.P. and its affiliates, including Bloomberg Index Services Limited ("BISL"), the administrator

"Bloomberg®" and all Bloomberg Indices are service marks of Bloomberg Finance L.P. and its affiliates, including Bloomberg Index Services Limited ("BISL"), the administrator of the index (collectively, "Bloomberg") and have been licensed for use for certain purposes by State Street Bank and Trust Company, through its State Street Global Advisors division ("SSGA"). Bloomberg is not affiliated with SSGA, and Bloomberg does not approve, endorse, review, or recommend any SSGA product. Bloomberg does not guarantee the timeliness, accurateness, or completeness of any data or information relating to any SSGA product.

The trademarks and service marks referenced herein are the property of their respective owners. Third party data providers make no warranties or representations of any kind relating to the accuracy, completeness or timeliness of the data and have no liability for damages of any kind relating to the use of such data.

The whole or any part of this work may not be reproduced, copied or transmitted or any of its contents disclosed to third parties without SSGA's express written consent.

If your account holds Russian securities and instruments, then as of the date of this publication, they have been fair valued. Such fair value may be zero. If your portfolio holds such Russian securities and instruments, then the portfolio may not be able to dispose of such securities and instruments depending on the relevant market, applicable sanctions requirements, and/or Russian capital controls or other counter measures. In such circumstances, the portfolio would continue to own and have exposure to Russian related issuers and markets. Please refer to your portfolio holdings report.