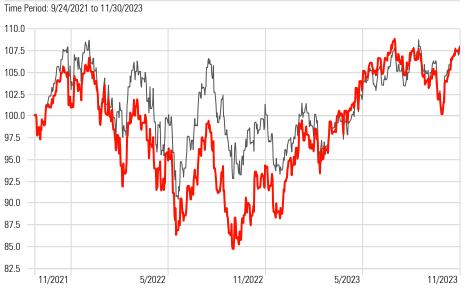
Sigma Inv. House Global Equity



Key Figures

| SIH FCP-Global Equity B EUR Inc |
|---------------------------------|
| LU2375689663 |
| Luxembourg |
| FCP |
| Andorra Gestió Agrícol Reig SAU |
| 23,022,536 |
| Euro |
| 109.16 |
| 0.25% |
| |
| |
| |

Investment Growth vs Benchmark



Investment Objective

The Sub-Fund seeks to achieve long-term capital appreciation by actively managing a diversified portfolio of global equities with Environmental, Social, and Governance ("ESG") criteria. This Sub-Fund promotes environmental and social characteristics in furtherance of Article 8 of the SFDR Regulation, but it does on thave as its objective a sustainable investment. It might invest partially in assets that have a sustainable objective.

-SIH FCP-Global Equity B EUR Inc

SIH FCP-Global Equity B EUR Inc

Returns per period

FTSE Developed NR EUR

-FTSE Developed NR EUR

2021

30.05

2020

6.52

3 yr

33.47

Inicio

173.70

| 3 yr - Risk Ratios | | | | |
|---------------------------------|---------|------|--------|--|
| | Std Dev | Beta | Sharpe | |
| SIH FCP-Global Equity B EUR Inc | | | | |
| FTSE Developed NR EUR | 14.0 | 1.0 | 0.7 | |

Holding-Based Style Map



Top Holdings Portfolio Date: 11/30/2023

| | Peso % | Sector | Country |
|-------------------------------------|--------|------------------------|---------|
| Microsoft Corp | 3.0 | Technology | USA |
| Meta Platforms Inc Class A | 2.8 | Communication Services | USA |
| Alphabet Inc Class A | 2.7 | Communication Services | USA |
| Adobe Inc | 2.5 | Technology | USA |
| NVIDIA Corp | 2.5 | Technology | USA |
| Amazon.com Inc | 2.3 | Consumer Cyclical | USA |
| ASML Holding NV | 2.3 | Technology | NLD |
| Apple Inc | 2.3 | Technology | USA |
| Lvmh Moet Hennessy Louis Vuitton SE | 1.9 | Consumer Cyclical | FRA |
| Newmont Corp | 1.8 | Basic Materials | USA |

2022

-15.61

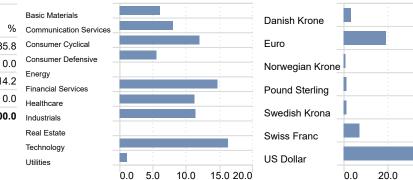
-12.79

Asset Allocation

Portfolio Date: 11/30/2023



Equity Sector Exposure

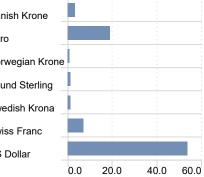


YTD

21.62

15.25

Currency Exposure



This document is commercial in nature and is provided for informational purposes only. It does not constitute and can not be interpreted as an offer, invitation or incentive for the sale, purchase or subscription of securities nor its content will be the basis of any contract, commitment or decision of any kind. This document does not replace the mandatory legal information, which must be consulted prior to any investment decision; legal information prevails in case of any discrepancy. It is recommended that the investor, together with this document, read the documentation related to the investment agency, which is available at www.andbank.com and at the offices of the trading entity. The information contained in this document refers to the date that appears in it, so it may suffer changes as a result of the fluctuation of the markets. The returns shown are past returns and do not presuppose future returns. The participation in investment organizations or other financial products indicated in this document may be subject to market, credit, issuer and counterparty risks, liquidity and currency exchange risks, fluctuations in value and the possible loss of capital invest...