

## **Investment Objective**

DECALIA Sustainable SOCIETY fund is a multi-thematic global equity fund, investing in innovative sectors and disruptive companies shaping our society in the future.

#### **Fund features**

- The fund invests in the 7 themes (Security, O2 & Ecology, Cloud & Digitalisation, Industrial 5.0, Elder & Well being, Tech Med, Young Generation) that will shape tomorrow's
- ESG assessment is at the core of the fund's investment process and applied in an active way.
- The investment team applies the same proven investment process implemented over the last 5 years.
- Unique combination of 5 features: multi-thematic, active ESG, mid-cap bias, active risk management & barbell approach.

#### **Investment Team**

- Alexander Roose Head of Equities, Co-Lead Portfolio Manager
- · Quirien Lemey, CFA Co-Lead Portfolio Manager

## **Key fund facts**

Last NAV	EUR 78.2
Fund type	Equities
Investment zone	World
Share class currency	y EUR
Inception date	29/11/2021
Index MSCI World	Total Net Return EUR
Legal structure	Luxembourg SICAV
UCITS Status	Yes
Registration	LU, IT, ES

<b>■Lower risk</b> Typically lower rewards			Higher risk ► Typically higher rewards				
1 2 3			4	5	6	7	

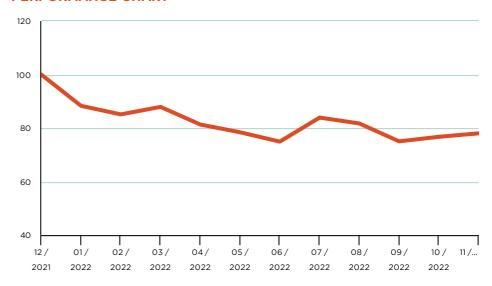
This current risk profile is based on historical data and may not be a reliable indication of the future risk profile of the Sub-Fund. The risk category shown is not guaranteed and may shift over time. The lowest category. which corresponds to Number 1, cannot be regarded as being risk-free. The Sub-Fund does not provide any capital guarantee or asset protection measures.

Additional Risks - Risks that could affect the fund's performance and are not necessarily fully reflected in the risk-return ratio including liquidity, counterparty, credit, derivative, operational and emerging markets risks



# **DECALIA Sustainable Society**

## **PERFORMANCE CHART**



DECALIA Sustainable Society A1 EUR P Rebased to 100. Source: DECALIA Sicav. Data as at 30.11.2022.

## **PERFORMANCE & RISK MEASURES**

Cumulative	Fund	Calendar year	Fund	
YTD	-22.0%	2022 YTD	-22.0%	
1M	1.7%	2021	0.2%	
3M	-4.5%			
6M	-0.5%	Annualised risk measures*	Fund	
1Y	-21.7%	Sharpe ratio		
Since inception (29/11/2021)	-21.8%	Tracking error	-	

<sup>\* 3-</sup>year annualised measures. No data available for funds under 3 years.

Past performance is not a reliable indicator of future results, prices of shares and the income from them may fall as well as rise and investors may not get back the amount originally invested. All fund performance data is calculated on a NAV to NAV basis, net income reinvested. The performance shown does not take account of any commissions entry or exit charges.

# LARGEST ABSOLUTE HOLDINGS

# LARGEST RELATIVE HOLDINGS

	Fund	Index		Fund
Microsoft Corporation	4.9%	3.5%	IQVIA Holdings Inc	2.4%
Amazon.com, Inc.	3.9%	1.7%	Amazon.com, Inc.	2.2%
Alphabet Inc. Class A	2.5%	1.2%	PayPal Holdings Inc	2.1%
UnitedHealth	2.5%	1.0%	PTC Inc.	2.0%
IQVIA Holdings Inc	2.4%	0.1%	Kerry Group Plc Class A	1.8%
PayPal Holdings Inc	2.3%	0.2%	Synopsys, Inc.	1.7%
PTC Inc.	2.0%	0.0%	Koninklijke DSM N.V.	1.6%
AstraZeneca PLC	2.0%	0.4%	Danaher Corporation	1.6%
Danaher Corporation	1.9%	0.4%	AstraZeneca PLC	1.6%
Abbott Laboratories	1.9%	0.4%	Abbott Laboratories	1.5%

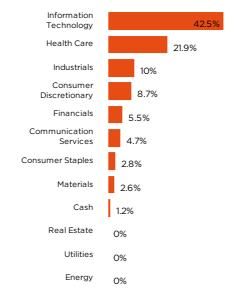
## **Administrative information**

DECALIA SA Fund manager Auditors PwC Luxembourg Management FundPartner Solutions company (Luxembourg) SA

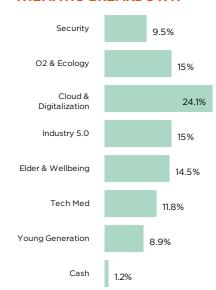
# **Dealing information**

Liquidity Daily Trade date Cut-off time 12:00 CET Minimum investment No Minimum ISIN LU2407357842 Bloomberg DEDSAEA LX

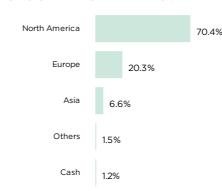
### SECTORAL BREAKDOWN



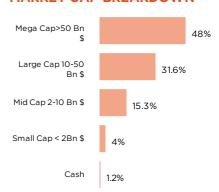
#### THEMATIC BREAKDOWN



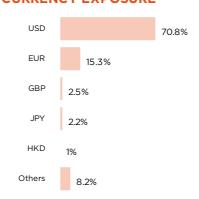
#### **GEOGRAPHIC BREAKDOWN**



#### MARKET CAP BREAKDOWN



# **NET CURRENCY EXPOSURE**



Source: DECALIA Sicav. Data as at 30.11.2022.

This marketing document is issued by DECALIA SA. It is neither directed to, nor intended for distribution or use by, any person or entity who is a citizen or resident of or located in any locality, state, country or jurisdiction where such distribution, publication, availability or use would be contrary to law or regulation. Only the latest version of the fund's prospectus, regulations, Key Investor Information Document, annual and semi-annual reports may be relied upon as fund the basis for investment decisions. You should read the Prospectus and the Key Investor Information Document (KIID) for each fund in which you want to invest. These documents are available on www.decaliagroup.com or at FundPartner Solutions (Europe) S.A.,15 Avenue J.F. Kennedy, L-1855 Luxembourg, or fee of charge from the representative in Switzerland.

The information and data presented in this document are not to be considered as an offer or solicitation to buy, sell or subscribe to any securities or financial instruments. Information, opinions and estimates contained in this document reflect a judgment at the original date of publication and are subject to change without notice. Before making any investment decision, investors are recommended to ascertain if this investment is suitable for them in light of their financial knowledge and experience, investment goals and financial situation, or to obtain specific advice from an industry professional. Past performancie is neither guarantee nor a reliable indicator of future results. This marketing material is not intended to be a substitute for the fund's full documentation or for any information which investors should obtain from their financial intermediaries acting in relation to their investment in the fund or funds mentioned in this document. Future performance is subject to taxation which depends on the personal situation of each investor and which may change in the future.

Paying agent in Switzerland: Banque Pictet & Cie SA, 60 route des Acacias, 1211 Genève, Suisse Representative in Switzerland: FundPartner Solutions (Suisse) S.A., Route des Acacias 60, 1211 Genève, Suisse The place of execution and jurisdiction in connection with the shares distributed in or from Switzerland is at the registered office of the Representative You can obtain a summary of investors rights to the following link: https://www.group.pictet/media/sd/176b100ab205a6e6aef82b0250138f889675b903