Brook Developed Markets Fund



Performance (USD)

							Since	CAGR
	1-month	3-month	1-year	3-year	5-year	YTD	inception	since inc.
Fund	-2.3	4.7	15.8	22.5	36.1	9.3	108.5	7.6
MSCI Daily TR Net World	-2.4	7.0	15.6	27.3	49.2	16.1	138.8	9.1
Relative	0.1	-2.3	0.2	-4.9	-13.1	-6.8	-30.4	-1.5

DISCRETE YEARLY PERFORMANCE

	1-year to	30 Aug 19	28 Aug 20	31 Aug 21	31 Aug 22	31 Aug 23
Fund		-17.6	34.8	50.7	-29.8	15.8
MSCI Daily TR Net	World	0.3	16.8	29.7	-15.1	15.6
Relative		-17.8	17.9	21.0	-14.7	0.2

MONTHLY PERFORMANCE SINCE INCEPTION

	la	F-1-	Man	A			11	A	0	0-4	Mari	D	VTD	Index
	Jan	Feb	Mar	Apr	May	Jun	Jul	Aug	Sep	Oct	Nov	Dec	YTD	YTD ²
2023	12.7	-1.1	-0.7	3.0	-8.4	1.7	5.4	-2.3					9.3	16.1
2022	-0.6	-10.7	-3.6	-4.3	4.3	-16.9	6.0	-6.9	-13.6	10.5	14.7	-3.3	-25.8	-18.1
2021	-4.7	11.2	1.1	4.4	3.9	-5.5	0.4	1.7	1.1	0.1	-9.6	9.6	12.3	21.8
2020	-4.3	-10.5	-25.1	20.3	12.6	3.0	0.2	17.9	-5.1	7.2	23.3	7.3	42.1	15.9
2019	11.7	-1.5	-0.2	1.5	-5.2	-1.8	-0.4	-3.4	3.7	7.2	3.9	10.5	27.2	27.7
2018	6.8	-4.1	-2.3	6.1	0.5	0.5	1.7	-3.3	0.6	-6.3	-0.6	-11.8	-13.0	-8.7
2017	1.4	3.2	2.4	5.2	3.8	-0.1	4.5	3.8	4.6	0.3	0.7	-0.1	33.7	22.4
2016	-11.1	4.2	5.8	-1.8	2.3	-3.1	5.2	0.8	-1.5	-8.3	0.4	-1.8	-9.8	7.5
2015	-2.2	6.0	-1.5	3.0	-1.7	-0.2	2.7	-5.9	-2.2	7.4	-1.0	-3.2	0.4	-0.9
2014	-3.6	5.3	-2.0	-3.1	3.6	-1.7	-2.3	1.9	-4.7	4.4	4.9	1.5	3.5	4.9
2013								-3.1	8.6	4.0	2.8	3.1	16.1	11.6

\$ R Class	208.47
\$ I Class	228.44
£ I Class	282.27
£ R Class	235.53
£ LI Class	85.96
€ I Class	265.62
€ R Class	141.16
Fund Size	\$73 million
Strategy AUM	\$320 million
Fund Inception	06 Jun 2013
Class Inception	22 Aug 2013
Fund Type	Irish Long Only
	UCITS
Comparators	Primary: MSCI Daily
	TR Net World USD
Base Currency	\$

Important information

These figures refer to the past. Past performance is not a reliable indicator of future results.

This document is a marketing communication. Before subscribing please read the prospectus and the KIID, available at brookam.com. The performance calculation shown is based on the USD R share class. If the past performance is shown in a currency which differs from the currency of the country in which you reside, then you should be aware that your performance may increase or decrease as a result of currency fluctuations.

Fund team and contact details

PORTFOLIO MANAGERS

James Hanbury Jamie Grimston

For full bios visit brookam.com

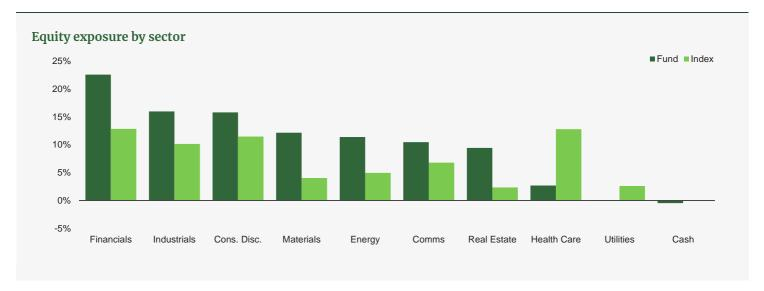
ENQUIRIES

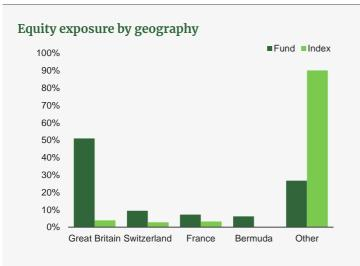
T: +44 (0)20 7208 1400 E: clientservices@brookam.com W: brookam.com

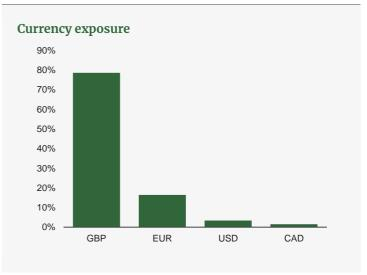
Brook Asset Management, 18 Upper Brook Street, London, W1K 7PU

Note: Equity exposure includes all equity related instruments. Currency exposure relates to exposure of all assets held by the fund, including any forward currency positions. Past performance is net of fees and other charges and includes the reinvestment of dividends. Equity exposure as classified by GICS. The fund was renamed effective 8 February 2021 from Odey Allegra Developed Markets Fund to Brook Developed Markets Fund a Sub-Fund of Odey Investment Funds Plc, merged into Brook Developed Markets Fund a Sub-Fund of Odey Investments Plc. All performance in USD.

Source: All sources, unless otherwise stated, are Brook internal unaudited data and refer to the \$R share class. All data shown as at 31 August 2023. ¹U.S. Bank Global Fund Services (Ireland) Limited and Bloomberg, calculation on a NAV basis with net income reinvested – the share class prices refer to NAV per share. ²MSCI Daily TR Net World.







Top ten equities as percentage of NAV

	Notional Exposure
IWG	9.4%
Frasers Group	9.4%
JET2	7.2%
Conduit	6.2%
Plus500	5.4%
Shell	4.1%
BP p.l.c	4.1%
Vivendi	3.7%
Ubisoft Entertainment	3.5%
AO World	3.4%

Statistics

	1-year	3-year	5-year	Inception
Fund annual s.dev.	27.8	28.2	30.2	23.4
Index annual s.dev.	17.5	17.3	18.2	14.6
Correlation	0.9	0.8	0.8	0.8
Sharpe Ratio	0.5	0.3	0.3	0.4
Information Ratio	0.0	-0.1	-0.1	-0.1

Investment objective and policy

The Brook Developed Markets Fund ('The Fund') aims to achieve long-term capital appreciation through investing predominantly in equity and equity-related securities on a worldwide basis. The Fund may also invest up to 35% of its Net Asset Value in debt and debt-related securities.

APPROACH

The Fund is a concentrated global equity strategy harnessing the experience and judgement of James Hanbury, his investment team and the significant research resource at Brook. The portfolio managers are opportunistic in scope and, while not a prerequisite, are attracted to owner-managed companies and situations where, in their view, the perceived risk is higher than the actual risk, which often occur during reorganisations or complex restructurings. The team invest for the medium to long term though continuously resize positions to ensure the portfolio remains focused on their highest conviction ideas. The Fund is built without formal reference to an index and typically contains 30-50 positions with a higher concentration in the top 10 positions.

RISK CONSIDERATIONS

The Fund has considerable latitude over its allocation; it may own sophisticated instruments such as futures and options for efficient portfolio management and investment purposes. The Fund is suitable only for investors who have a long time horizon (>5 years) and can tolerate high risk. Investors may not get back all the money invested and an investment in this Fund should only form part of an investor's total portfolio. Investors should discuss the suitability of this Fund with their professional adviser.

Share classes	I (£, €, \$), R (£, €, \$), LI (£, €, \$)	Minimum investment	R £5,000; I £1,000,000, LI £100,000,000 (or equivalent in €/\$)
Share class hedging	Non-base currency share classes are unhedged	Dividends	Income potentially distributed on GBP I, R, LI; EUR LI; USD LI
Trade date (T)	Daily	Administrator	U.S. Bank Global Fund Services (Ireland) Limited
Dealing	By 2pm T-1	Auditor	Deloitte & Touche, Ireland
Valuation	Close of business T-1	Depositary	J.P. Morgan Bank (Ireland) Plc.
Front end fee	Up to 5%	Price reporting	Prices published daily on brookam.com, Bloomberg and by other third party data providers.
Annual management fee	(\$R. €R, £R) 1.20% (\$I. €I, £I) 0.70% (\$LI. €LI, £LI) 1.00%	ISIN	\$I: IE0000L9CVF8, €I: IE0008B67KL6, £I IE000QZFOHT6, \$R: IE0003XZMX97, €R: IE00040AEQV0, £R: IE0006EP7X69, \$LI: IE000WPTQHL8, €LI: IE000UAUOKV0, £LI: IE000F5XHN28
Performance fee	20% of the relative outperformance of the benchmark, the MSCI Daily TR Net World index. Fees crystallise annually, and on redemption. Relative underperformance is carried forward. No performance fee on LI share classes.	SEDOL	\$I: BM90BJ0, €I: BM909X0, £I: BM90B90, \$R: BM90BK1, €R: BM909W9, £R: BM90BF6, \$LI: BM90BL2, €LI: BM90BG7, £LI: BM909Y1
Anti-dilution fee	May apply to subs/reds if net subs/reds 5% of NAV		

Important information

This is a marketing communication and it is not intended to be viewed as a piece of independent investment research.

©2023 Brook Asset Management. Brook Asset Management is a trading name of Odey Asset Management LLP ("OAM"). OAM has approved this communication which is for private circulation only, and in the UK is directed to persons who are professional clients or eligible counterparties for the purposes of the Conduct of Business Sourcebook of the Financial Conduct Authority of the United Kingdom (the "FCA"). It does not constitute an offer to sell or an invitation to buy or invest in any of the securities or funds mentioned herein and it does not constitute any personal recommendation or investment taxation or any other advice. The tax treatment of an investment in any of the securities or funds mentioned herein depends on the individual circumstances of each investor and may be subject to change in the future. The information and any opinions have been obtained from or are based on sources believed to be reliable, but accuracy cannot be guaranteed. The capital you invest is at risk and you may lose some or all the money you invest. Past performance does not guarantee future results and the value of all investments and the income derived from them can decrease as well as increase.

Don't invest unless you're prepared to lose all the money you invested. This is a high-risk investment and you are unlikely to be protected if something goes wrong. Take 2 mins to learn more.

Investments that have an exposure to currencies other than the base currency of the Fund may be subject to exchange rate fluctuations. This communication and the information contained therein is a financial promotion for the purposes of the Financial Services and Markets Act 2000 of the United Kingdom and the rules of the FCA. The distribution of this communication may, in some countries, be restricted by law or regulation. Accordingly, anyone who comes into possession of this communication should inform themselves of and observe these restrictions. OAM is not liable for a breach of such restrictions or for any losses relating to the accuracy, completeness or use of information in this communication, including any consequential loss. The Brook Developed Markets Fund is a Sub-Fund of Odey Investments plc, an open-ended umbrella type investment company with segregated liability between Sub-Funds authorised by the Central Bank of Ireland pursuant to the UCITS Regulations. Please always refer where appropriate to the relevant Fund prospectus and relevant key investor information document(s) before you invest. The Fund's prospectus and key investor information documents are available in English and may be obtained at brookam.com. Registered in England No. OC302585. Registered Office: 18 Upper Brook Street, London, W1K 7PU. Authorised and regulated by the Financial Conduct Authority in the UK.



Glossary of terms

Please refer to the relevant fund prospectus for detailed information. Some terms listed are not relevant for every fund. This document is intended for use by individuals who are not familiar with investment terminology. Please contact Brook if you need an explanation of these terms.

Absolute return: The return that an asset/fund achieves over a period of time looking at the appreciation or depreciation (expressed as a percentage) that the asset/fund achieves.

Acc/Accumulation class: A share class which accumulates and reinvests net investment income and net realised capital gains and does not pay dividends.

Active currency exposure: The percentage of a fund's assets which are invested in a particular currency.

Administrator: The specialist entity who maintains the register of shares, provides fund valuation and accounting services.

AIF: Alternative Investment Fund as regulated by the Alternative Fund Management Directive.

Alpha: A measure of performance on a risk-adjusted basis, often seen as the active return on an investment.

Anti-dilution fee/levy: A fee levied by a fund on investors buying/selling shares to protect current shareholders from the dealing costs incurred when paying out or taking in clients.

Asset class: A group of securities that exhibits similar characteristics, behaves similarly in the marketplace and is subject to the same laws and regulations. The three main asset classes are equities (or stocks); fixed income, or bonds and cash equivalents, or money market instruments.

Base currency: Each fund has a base currency and this is the currency which the fund uses to calculate its net asset value.

Beta: A measure of the fund's volatility in comparison to its benchmark.

CAGR: Compound Annual Growth Rate (CAGR) is the rate at which the fund/benchmark has grown on an annual basis to reach the current performance since inception.

Capital growth/appreciation: Capital growth is measured on the basis of the current value of the asset or investment, in relation to the amount originally invested in it.

Commodity: A physical substance (such as food, grain, metal) which investors buy and sell through futures contracts.

Comparative/Index/Benchmark (e.g. MSCI): A comparator the fund has used to compare its performance to or for its performance fee calculation.

Contribution: Used to explain the breakdown of a fund's absolute performance.

Correlation: A statistic that measures the degree to which two securities move in relation to each other.

Dealing: Arranging the sale and purchase of shares in a fund.

Delta: A ratio comparing the change in the price of an asset to the corresponding change in the price of its derivative.

Derivatives (futures, options, swaps and contracts for difference): A financial contract based on an underlying asset or financial index with its value determined by fluctuations in the underlying asset/index. Derivatives may be used to manage risk in portfolios, for greater flexibility to lower costs, to gain leverage and to enhance returns.

Dist/Distributing Class/Inc/Income: A share class which pays dividend distributions.

Dividends: A sum of money paid regularly (typically annually) by a company to its shareholders out of its profits (or reserves).

Equity/Security: The percentage of the fund that is currently invested in the equity market.

Exposure: The amount invested in a particular type of security, market sector or industry, usually expressed as a percentage of the total portfolio holding.

Fixed income security: A type of investment which pays out periodic income of a fixed amount on a fixed schedule e.g. a bond is a fixed-income security.

Forward currency contracts: A foreign exchange contract that locks in the exchange rate for the purchase or sale of a currency on a future date.

Front end fee: The initial fee/sales charge applied at the time of an initial purchase of an investment.

Fund: Brook Developed Markets Fund.

Global Industry Classification Standard (GICS): A standardized classification system for equities developed jointly by Morgan Stanley Capital International (MSCI) and Standard & Poor's.

Government bond: A bond issued by a government to support government spending, often issued in the country's domestic currency.

Gross: The total rate of return on an investment before the deduction of any fees or expenses.

Hedged class: A share class giving exposure to assets denominated in foreign currencies without the currency risk of the fund's base currency. Techniques and instruments are used to limit the currency risk between the hedged class and the base currency.

Hedging: Hedging against investment risk means strategically using financial instruments in the market to reduce the risk of adverse price movements.

High water mark: The highest value that an investment fund or account has reached over a specified period of time.

Information ratio: A measure of the fund's returns above the returns of the benchmark to the volatility of those returns.

Investment management fee: The fee payable by the fund to the investment manager to cover expenses associated with running the fund.

Investment Manager: Odey Asset Management LLP.

ISIN: An ISIN (International Securities Identification Number) uniquely identifies a security.

KIID: A KIID (Key Investor Information Document) must be provided to anyone who invests in a UCITS.

Leverage: An investment strategy of using borrowed money and/or financial instruments to increase the potential return of an investment.

Long: The practice of buying securities with the expectation the asset will rise in value.

NAV: The NAV (net asset value) of a fund is the value of the fund's assets less its liabilities. NAV per share is the value per share and is calculated by dividing the total NAV of the fund by the total number of shares.

Net: The total rate of return on an investment after the deduction of any fees or expenses, including annual management fee and performance fee where applicable.

Notional Exposure: The total value of a fund's leveraged assets.

Ongoing Charges Figure (OCF): A figure showing all annual charges and other operational expenses payable by a fund.

Performance attribution: A set of techniques that are used to explain why a fund's performance differs from a benchmark.

Performance fee: A fee payable to the investment manager on returns that, subject to a High Water Mark, the fund achieves either in absolute terms or relative to a performance fee benchmark. Please refer to fund prospectus for details.

Portfolio: A group of financial instruments such as shares, funds, bonds, cash and cash equivalents held by an investor and managed by a financial professional.

Proprietary currency positions: Foreign exchange contracts entered into by the fund for investment rather than hedging purposes.

Quoted securities: A quoted or listed security is a financial instrument that is traded through an exchange, such as the LSE, NYSE or Nasdaq.

Rebased method: Used to illustrate a fund's performance against comparative benchmark on a chart whereby they both start at the same point.

Rel/Relative: Calculates how much the fund has out/underperformed its comparative benchmark.

SEDOL: A SEDOL (Stock Exchange Daily Official List) is a unique number assigned by the London Stock Exchange and used in the UK and Ireland to identify securities.

Share class: A designation applied to a specified type of security such as shares in a fund. Each share class has its own rights.

Sharpe ratio: A measure for calculating risk-adjusted performance; the higher the ratio, the better risk-adjusted performance.

Short: The practice of selling borrowed securities with the expectation that the asets will decrease in value whereupon they will be repurchased and returned to the lender.

Since inception/Since inc.: Inception date is the date on which the fund launched.

Sortino: A variation of the Sharpe ratio that differentiates harmful volatility from total overall volatility by using the asset's standard deviation of negative asset returns, called downside deviation. The Sortino ratio takes the asset's return and subtracts the risk-free rate, and then divides that amount by the asset's downside deviation.

Standard deviation/Sta. dev.: Measures the degree of variation of returns around the mean (average) return. When applied to the annual rate of return, it shows the historical volatility.

Statistics: Statistical measurements used to analyse historical fund data such as performance, volatility etc.

Strategy AUM: The total assets of the funds managed by the Investment Manager to a similar investment mandate.

Ten-year adjusted basis: Shows any exposure to Fixed Income, Bond Futures or Interest Rate Futures on a 10-year duration basis.

Tracking error: A risk measure showing how closely a fund's performance follows a particular benchmark.

Treynor: Treynor ratio, also known as the reward-to-volatility ratio, is a metric for returns that exceed those that might have been gained on a risk-less investment, per each unit of market risk.

UCITS: Undertakings for the Collective Investment of Transferable Securities (UCITS) is an EU regulatory framework creating a harmonized regime throughout EU for the management and sale of funds.

