

#### **BEUR**

Size (€):

### February 2024

Past performance does not predict future returns.

### Terms

Fund Inception: 19 October 2022

Fund Domicile: Ireland
Fund Base EUR

Fund Base Currency:

. .

28m

**Dealing** Daily **Frequency:** 

SFDR Cat.: Art. 9
MSCI ESG Rating: AA

ISIN:

IE00049TCJU2

Management Fee: 0.60%

Fund	$\cap$	ı	ooti	MO
-unu	$\mathbf{u}$	Lei	CCII	٧e

The Fund has a sustainable investment objective within the meaning of Article 9 SFDR to make a positive impact on worldwide environmental and sustainability social standards. The Fund seeks to generate positive risk-adjusted returns in the long-term and is actively managed without reference to any benchmark. Currency exposure will be hedged to Euro. Investment in the Fund may be suitable for investors with a long-term investment horizon.

### ESG Integration

E3G Integration	
Sustainable Investment Objective	<b>~</b>
UN SDG Alignment	<b>/</b>
Exclusions - Climate	<b>/</b>
Exclusions - Ethics	<b>~</b>
Exclusions - Normative	<b>/</b>
Best-in-Class Screening	<b>~</b>
Engagement	<b>/</b>
Principal Adverse Impacts Considered	<b>~</b>

Fund Information	
Number of stocks	40
Average Market Cap (EUR bn)	140

Source: Bloomberg Finance LP, Algebris Investments

Performance Analytics						
Annualised Volatility	12.0%					
Sharpe Ratio	1.2					

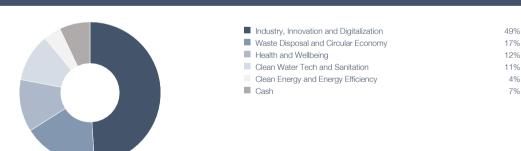
Note: Figures are based on returns net of management fees and operating expenses. Performance and costs may increase or decrease as a result of currency and exchange rate fluctuations. Share class inception date: 19 October 2022. Source: BNP Paribas Fund Administration Services (Ireland) Limited, Morningstar

Performance													
Cumulative Returns (%)  Annualized Returns (%)													
	YTD	1 Mo.	3 Mo.	6 Mo.	1 Yr.	3 Yrs.	5 Yrs.	ITD		1 Yr.	3 Yrs.	5 Yrs.	ITD
Fund	6.93	8.04	13.49	13.37	18.98	N/A	N/A	25.12	Fund	18.98	N/A	N/A	17.85
Calendar Year	Calendar Year (%)												
	2023	3											
Fund	17.27	7											

Note: The monthly performance shown above is supplementary to the complete calendar year and or quarter end performance data. Returns are net of management fees, incentive fees and operating expenses. The performance shown does not take account of any commissions from intermediaries and costs charged when subscribing and redeeming shares. Prices are published daily on Bloomberg. Performance and costs may increase or decrease as a result of currency and exchange rate fluctuations. Source: BNP Paribas Fund Administration Services (Ireland) Limited, Morningstar

Гор 5 Holdings				
Name	Country	Sustainable Theme	Sector	Weight
Republic Services	United States	Waste Disposal and Circular Economy	Commercial & Professional Services	3.9%
Microsoft Corporation	United States	Industry, Innovation and Digitalization	Software & Services	3.5%
Cencora	United States	Health and Wellbeing	Healthcare Equipment & Services	3.4%
Eaton Corp.	United States	Industry, Innovation and Digitalization	Capital Goods	3.4%
Applied Materials	United States	Industry, Innovation and Digitalization	Semiconductors & Semiconductor	3.4%
ource: Algebris Investments				

#### **Sustainable Themes**



Source: Algebris Investments. To learn more about the UN Sustainable Development Goals (SDGs), please visit https://sdgs.un.org/goals

For further information please contact your financial intermediary.

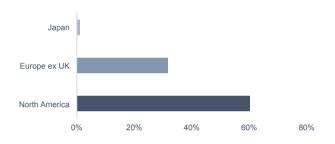
This is a marketing communication. Please refer to the Prospectus and Supplement of the Fund and to the KID/KIID before making any final investment decision. Fund documents can be found at www.algebris.com.

February 2024 **BEUR** 

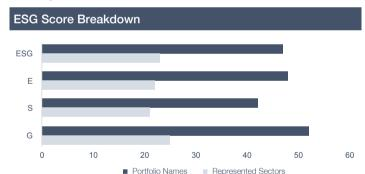


Source: Algebris Investments

### Geographic Breakdown



Source : Algebris Investments



Source: Algebris Investments, based on data from S&P RobecoSAM. Note: Numerical ESG scores from S&P range from 0 (worst) to 100 (best). Dark blue bars show the average ESG score and the average E, S and G scores for the names held in the portfolio, both weighted by investment size. "Represented sectors" means the sectors that are represented in the portfolio. Light blue bars show the average ESG score and the average E, S and G scores of all the companies in the sectors represented in the portfolio, calculated as a simple average.

### Market Capitalization Breakdown ■ >50bn EUR



Source: Algebris Investments



Source: Algebris Investments, based on data from S&P Robeco SAM. Note 1: Numerical ESG scores from S&P range from 0 (worst) to 100 (best), in this chart Algebris has rescaled them into an ESG rating on a scale from AAA (best, above 95th percentile) to C (worst, below 5th percentile). Note 2: Dark blue bars show the breakdown of ESG rating for the names held in the portfolio, where ratings are assigned according to the methodology described in Note 1. "Represented sectors" means the sectors that are represented in the portfolio. Light blue bars show the breakdown of ESG ratings of all the companies operating in the sectors represented in the portfolio, where ESG ratings are assigned according to the methodology described in note



Source: Algebris Investments, based on data from S&P RobecoSAM. Note: Portfolio weighted averages. Numerical ESG scores range from 0 (worst) to 100 (best); Algebris rescales them into an ESG rating on a scale from AAA (best) to C (worst).

Breakdown by Severity of ESG Controversies							
Severity	ESG Total (%)	E	G	s			
None	15%	72%	36%	31%			
Low	33%	8%	29%	33%			
Medium	41%	14%	25%	26%			
High	4%	0%	4%	4%			
Very High	0%	0%	0%	0%			

Source: Algebris Investments, based on data from Clarity Al. Note: The percentages are calculated out of the total invested, figures may not sum up to 100% due to rounding. Severity is rated on a scale of 1 (low) to 4 (Very high); a score of 0 indicates that no controversy was detected.



B EUR February 2024

Selected Environmental Metrics						
Indicator	Value	Measure				
Carbon Footprint	2655	t CO2e / EUR mln invested				
Weighted Average Carbon Intensity (WACI)	2133	t CO2e / EUR mln revenues				
Exposure to companies active in fossil fuel sectors	2%	% invested				
% Invested in Companies with Validated Science Based Targets	0.0%	% invested				
% Invested in Companies with Committed Science Based Targets	18.9%	% invested				
Share of revenues from Thermal Coal	0.0%	weighted ptf average				
Share of revenues from Arctic Oil	0.0%	weighted ptf average				
Share of revenues from Oil Sands	0.0%	weighted ptf average				

Source :Algebris Investments, based on data from S&P RobecoSAM, MSCI, and Bloomberg Finance L.P.

Selected Social Metrics		
Indicator	Value	Measure
% Invested in companies violating UNGC principles	0%	% invested
% Invested in companies violating UNGC or OECD MNG principles	0%	% invested
Exposure to companies exposed to defence sector	22%	% invested
Share of revenues from Defence	0.7%	weighted ptf average
Exposure to companies involved in controversial weapons	0%	% invested
Board Gender	34%	weighted ptf average
Mean Gender Pay Gap	15%	weighted ptf average

Source: Algebris Investments, based on data from S&P RobecoSAM, MSCI, and Bloomberg Finance L.P.

### **About Algebris**

Algebris Investments is a global investment manager with a historical focus on the financial sector across the capital structure. Founded in 2006, Algebris has gradually expanded its expertise and entered the global credit, Italian equity and green transition space to capture a broader set of value opportunities. Algebris has a team of 46 investment professionals and manages EUR 22.7bn AUM (inclusive of committed capital), split between credit and equity investments (data as of 29.02.2024).

Algebris (UK) Limited is authorised and regulated by the Financial Conduct Authority. Algebris Investments (US) Inc. is a SEC registered Investment Adviser. Algebris Investments (Ireland) Limited is authorised and regulated by the Central Bank of Ireland. Algebris Investments (Asia) Pte Ltd is a Licensed Fund Management Company with the MAS. Algebris Investments K.K. is licensed by Financial Services Agency.

www.algebris.com

Funa	Details	

Share Classes			Identifiers		
Share Class:	Currency	Minimum Initial Investment	ISIN	BBG ticker	
	EUR	€10,000	IE00049TCJU2	AGSWFBE ID	
	GBP	GBP equivalent of €10,000	IE000K78PKO3	AGSWFBG ID	
В	USD	USD equivalent of €10,000	IE000QESYL83	AGSWFBU ID	
	CHF	CHF equivalent of €10,000	IE000723YZT4	AGSWFBC ID	
	SGD	SGD equivalent of €10,000	IE000MHJ1JU2	AGSWFBS ID	
	JPY	JPY equivalent of €10,000	IE0000MG9VT5	AGSWFBJ ID	
	EUR	€10,000	IE000WD378A9	AGSWFRE ID	
	GBP	GBP equivalent of €10,000	IE000K2GMD92	AGSWFRG ID	
n	USD	USD equivalent of €10,000	IE000U946CC1	AGSWFRU ID	
	CHF	CHF equivalent of €10,000	IE0005P8A952	AGSWFRC ID	
	SGD	SGD equivalent of €10,000	IE000J49MZX2	AGSWFRS ID	
	JPY	JPY equivalent of €10,000	IE000RL7EVS9	AGSWFRJ ID	

#### General Risks

- The Fund can invest in equities which may be affected by market risk (the risk of an investment losing its value due to changes in economic conditions).
- As the Fund invests in ancillary liquid assets (e.g., bonds) it is subject to credit risk (the risk of a bond issuer failing to pay) and interest rate risk (the risk of changes in interest rates).



**BEUR** February 2024

- The Fund can invest in FDIs. These instruments have additional risks such as legal risk or liquidity risk (the inability to sell the contract due to lack of buyers in the market). These risks can have adverse impacts
- The lack of common reporting standards may result in different assessments of ESG / Sustainability criteria to screen out investments. In this regard, the ESG exclusion screening may cause the Fund to forego investment opportunities.
- The Fund can invest in emerging markets. Such markets carry additional risks such as political instability, weaker auditing and financial reporting standards and less government supervision and regulation.
- The Fund's investments may be in currencies other than Euro. The impact of this is that as the value of a currency rises or falls it can have a positive or negative impact on the value of the Fund's investments.
- The Fund may invest through Stock Connect to access China A Shares traded in Mainland China. This may lead to additional liquidity risk, operational risks including settlement and default risks, regulatory risk and risks associated with system failures. China A-Shares may also be subject to taxes imposed by Mainland China including corporate income, dividends, capital gains, stamp duty and other general taxes.
- For a complete overview of all risks attached to this Fund, refer to the section entitled "Risk Factors" in the Supplement and the Prospectus.

#### Important Information

Algebris Sustainable World Fund (the "Fund") is a sub-fund of Algebris UCITS Funds plc (the "Company") an investment company with variable capital incorporated with limited liability in Ireland with registered number 509801 and established as an umbrella fund with segregated liability between sub-funds pursuant to the European Communities (Undertakings for Collective Investment in Transferable Securities) 2011. Algebris Investments (Ireland) Limited is the UCITS Management Company and the Investment Manager of the Fund. Algebris Investments (Ireland) Limited is authorized and regulated by the Central Bank of Ireland. Algebris (UK) Limited is the Distributor and Promotor of the Fund. Algebris (UK) Limited is authorised and regulated in the UK by the Financial Conduct Authority. The fund administrator is BNP Paribas Fund Administration Services (Ireland) Limited, and the fund depositary is BNP Paribas Dublin Branch. The value of Shares in the Fund ("Sharres") is not guaranteed, and the value of such Shares can reduce as well as increase and therefore the return on investment in the Shares will be variable. Changes in exchange rates may have an adverse impact on the value price or income of the Shares. The difference at any one tim between the sale and repurchase price of Shares means that the investment should be viewed as medium to long term. Past Performance is not a reliable guide to future performance. Neither past experience nor the current situation are necessarily accurate guides to the future growth in value or rate of return. The strategy employed by the Fund may result in the NAV exhibiting a high level of volatility and therefore may be subject to sudden large falls in value, and, if it is the case, investors could lose the total value of the initial investment. The Company has issued a Prospectus and Key Investor Document ("KID")/Key Investor Information Document ("KID") with respect to the Fund the English language version of which is available from Algebris Investments on request and from www.algebris.com. Where required under national rules, the KIID will also be available in the local language of the relevant EEA Member State. Information relating to investor rights including information on access to collective redress mechanisms at EU Level and national level, where available, can be found in English at https://www.algebris.com/cbdr-investor-rights/. A decision may be taken at any time to terminate the arrangements made for the marketing of the Fund in any EFA Member State in which it is currently marketed. In such circumsta ces. Shareholders in the affected EEA Member State will be notified of this decision and will be provided with the opportunity to redeem their shareholding in the Fund free of any charges or deductions for at least 30 working days from the date of such notification. The Fund is considered to be actively managed but not in reference to a benchmark. The performance data do not take account of the commissions and costs incurred on the issue and redemption of units. All figures, unless stated otherwise, are as at the last business day of the relevant month showing above. Some of the figures shown in the tables are estimates, provided by Algebris Investments. This is a marketing communication. Please refer to the Prospectus and KID/KIID before making any final investment decision. This document is for private circulation only. The information in this document is strictly confidential and is only for the use of the person to whom it is sent. The information contained herein may not be reproduced, distributed or published by any recipient for any purpose without the prior written consent of Algebris Investments. The information and opinions contained in this document are for background purposes only, do not purport to be full or complete and do not constitute investment advice. Algebris Investments is not hereby arranging or agreeing to arrange any transaction in any investment whatsoever or otherwise undertaking any activity requiring authorisation under the Financial Services and Markets Act 2000. This document does not constitute or form part of any offer to issue or sell, or any solicitation of an offer to subscribe or purchase any investment nor shall it or the fact of its distribution form the basis of, or be relied on, in connection with, any contract therefore. No reliance may be placed for any purpose on the information and opinions contained in this document or their accuracy or completeness. No representation, warranty or undertaking, express or implied, is given as to the accuracy or completeness of the information or opinions contained in this document by any of Algebris Investments, its directors or employees and no liability is accepted by such persons for the accuracy or completeness of any such information or opinions. The distribution of this document may be restricted in certain jurisdictions. The above information is for general guidance only, and it is the responsibility of any person or persons in possession of this document to inform themselves of, and to observe, all applicable laws and regulations of any relevant jurisdiction. This information is not intended to provide, and should not be relied upon for, accounting, legal or tax advice or investment recommendations. You should consult your tax, legal, accounting or other advisors about the issues discussed herein. A potential investor expressing an interest to invest will be provided with a Prospectus, a KID/KIID and a subscription agreement (together, the "Fund Documents") for the investment and an opportunity to review the documentation relating to the investment. Prospective investors must review the Fund Documents, including the risk factors, before making any decision to invest and should rely only on the information contained in the Fund Documents in making their investment decision. Notwithstanding anything to the contrary herein, each shareholder (and each employee, representative, or other agent of such shareholder) may disclose to any and all persons, without limitation of any kind, the tax treatment and tax structure of (i) Algebris Investments and (ii) any of its transactions, and all materials of any kind (including opinions or other tax analyses) that are provided to the shareholder relating to such tax treatment and tax structure. The Fund SFDR categorisation has been made in accordance with Article 9 of Regulation (EU) 2019/2088 and is subject to change. MSCI ESG Rating produced by MSCI ESG Research. Full disclaimer for the ratings can be found here: https://www.algebris.com/msci-esg-

United Kingdom: In the UK this marketing communication is only communicated to persons to whom it may lawfully be issued under The Financial Services and Markets Act 2000 (Financial Promotion) Order 2001 including persons who are authorised under the Financial Services and Markets Act 2000 of the United Kingdom (the "Act"), certain persons having professional experience in matters relating to investment, high net worth companies, high net worth unincorporated associations and partnerships, trustees of high value trusts and persons who qualify as certified sophisticated investors. This document is exempt from the prohibition in Section 21 of the Act on the communication by persons not authorised under the Act of invitations or inducements to engage in investment activity on the ground that it is being issued only to such types of person. Switzerland: This is a marketing document. The State of the origin of the Fund is Ireland. In Switzerland, the Representative is ACOLIN Fund Services AG, Leutschenbachstrasse 50, CH-8050 Zurich, whilst the Paying agent is Vontobel Ltd, Gotthardstrasse 43, CH-8022 Zürich. The prospectus, the key information documents or the key investor information documents, the fund regulation or the articles of association as well as the annual and semi-annual reports may be obtained free of charge from the representative. Past performance is no indication of current or future performance. Spain: Algebris Sustainable World Fund is a sub-fund of Algebris UCITS Funds Plc. The registration number for Algebris UCITS Funds Plc with the CNMV is 1538, obtained on 16th of January 2016. The Fund Documents are available in the premises of each of the Spanish distributors of the Fund, a list of which is available at the CNMV website (www.cnmv.es). Netherlands: Algebris Investments (Ireland) Limited is a management company of undertakings for UCITS within the meaning of the UCITS Directive and is authorised to offer shares in the Algebris Financial Credit Fund to investors in the Netherlands on a cross border basis and is registered as such in the register kept by the Dutch Authority for the Financial Markets ("AFM") www.afm.nl. The prospectus of the Algebris Financial Credit Fund is available at https://www.algebris.com. United States: "Shares in the Fund ("Shares") have not been and will not be registered under the U.S. Securities Act of 1933, as amended (the "Securities Act") or the securities laws of any of the states of the United States, The Shares are being offered inside the United States in reliance on Regulation D promulgated under the Securities Act and Section 4(a)(2) thereof. The Fund is not and will not be registered as an investment company under the U.S. Investment Company Act of 1940, as amended ("Investment Company Act"). All investors in Shares which are U.S. persons must qualify as "accredited investors" (as defined in Rule 501(a) under the Securities Act) and "qualified purchasers" (as defined in Section 2(a)(51) of the Investment Company Act and the regulations promulgated thereunder)." Hong Kong: Warning: the content of this document has not been reviewed by any regulatory authority in Hong Kong. The content is provided for information purposes only and is not intended to be and should not be treated as an offer to invest nor as investment advice. If you are in any doubt about any of the contents of this document you should obtain independent professional advice. The Fund referred to in the document is only available for investment to "professional investors" as defined in the Securities and Futures Ordinance (Chapter571 of the Laws of Hong Kong) and any rules made under the Securities and Futures Ordinance and to persons outside Hong Kong. This document should not be provided, copied or forwarded to any person in Hong Kong other than a person who falls within the definition of "professional investor", Singapore: The offer or invitation of the Shares of the Fund, which is the subject of this factsheet, does not relate to a collective investment scheme which is authorised under section 286 of the Securities and Futures Act. Chanter 289 of Singapore (the "SFA") or recognised under section 287 of the SFA. The Fund is not authorised or recognised by the Monetary Authority of Singapore (the "MAS") and Shares are not offered to the retail public. Each of the Information Memorandum, Prospectus, Supplement and any other document or material issued in connection with the offer or sale (together "Fund Documents") is not a prospectus as defined in the SFA. Accordingly, statutory liability under the SFA in relation to the content of prospectuses would not apply. You should consider carefully whether the investment is suitable for you. The Prospectus has not been registered as a prospectus with the MAS. Accordingly, the Fund Documents and other material in connection with the offer or sale, or invitation for subscription or purchase, of Shares may not be circulated or distributed, nor may Shares be offered or sold, or be made the subject of an invitation for subscription or purchase, whether directly or indirectly, to persons in Singapore other than (i) to an institutional investor under Section 304 of the SFA, (ii) to a relevant person pursuant to Section 305(1), or any person pursuant to Section 305(2), and in accordance with the conditions specified in Section 305 of the SFA, or (iii) otherwise pursuant to, and in accordance with the conditions of, any other applicable provision of the SFA. Where shares are subscribed or purchased under Section 305 by a relevant person which is: (a) a corporation (which is not an accredited investor (as defined in Section 4A of the SFA) the sole business of which is to hold investments and the entire share capital of which is owned by one or more individuals, each of whom is an accredited investor; or (b) a trust (where the trustee is not an accredited investor) whose sole purpose is to hold investments and each beneficiary of the trust is an individual who is an accredited investor, securities (as defined in Section 2(1) of the SFA) of that corporation or the beneficiaries' rights and interest (howsoever described) in that trust shall not be transferred within six months after that corporation or that trust has acquired the [Shares/Units/Interests] pursuant to an offer made under Section 305 except: (1) to an institutional investor or to a relevant person defined in Section 305(5) of the SFA, or to any person arising from an offer referred to in Section 275(1A) or Section 305A(3)(i)(B) of the SFA; (2) where no consideration is or will be given for the transfer; (3) where the transfer is by operation of law; (4) as specified in Section 305A(5) of the SFA; or (5) as specified in Regulation 36A of the Securities and Futures (Offers of Investments) (Collective Investments Schemes)

Annualised volatility: The Annualised volatility measures the extent to which returns vary up and down over a given period. The measure is expressed as an annualised value.

Sharpe ratio: The Sharpe ratio measures the performance of an investment adjusting for the amount of risk taken (compared to a risk-free investment). The higher the Sharpe ratio the better the returns compared to the risk taken.

Yield to Call: yield to call (YTC) is the return a bondholder would earn, inclusive of coupons and capital appreciation, if the bond is redeemed on the first call date. The reported yield is gross of fees and expenses.

For further information please contact your financial intermediary. Algebris Group comprises Algebris (UK) Limited, Algebris Investments (Ireland) Limited, Algebris Investments (US) Inc., Algebris Investments (Asia) Pte. Limited, Algebris Investments K.K. and other nonregulated companies such as special purposes vehicles, general partner entities and holding companies. © 2024 Algebris Investments. Algebris Investments is the trading name for the Algebris Group.