

Mirabaud - Sustainable Convertibles Global AH dist. EUR

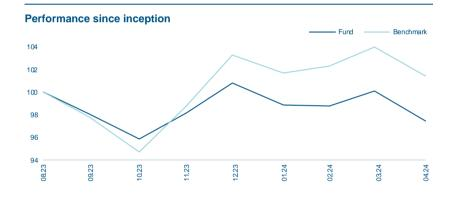
30 April 2024

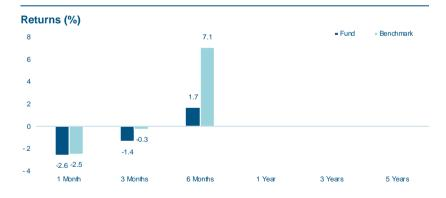
Investment Overview


A high-conviction, highly active strategy investing in global convertible bonds targeting 50 best ideas, with the top-20 positions representing around 60% of the portfolio. We only invest in 'pure' convertibles (no synthetic securities) and only use hedging to manage currency risk. Extensive fundamental analysis of balance sheet strength and potential equity upside is combined with full ESG integration. Shadow ratings using Moody's methodology is used for unrated credits. This approach helps us to find hidden value and minimise default risk

Approach to Sustainability

We favour a materiality-driven approach to sustainable investing, along with an assessment of ESG practices. We encourage disclosure and transparency, and avoid governance malpractices. We follow a three-step process: 1. Exclusion and/or restriction of companies operating in controversial sectors, as well as companies involved in recent major controversies and UNGC Breaches; 2. Positive screening - aiming to minimise downside risk of the portfolio by excluding the companies with the lowest ESG scores. As a result of the combined application of negative, normative and positive screening, the investment universe is reduced by 30%; 3. In-depth analysis of material ESG issues for the weakest companies, along with ongoing engagement.







Classification

SFDR1: Article 8

Summary Risk Indicator²: 3
Asset Class: Convertible Bonds

Region: Global

Fund Facts

Portfolio Manager(s)	Nicolas Cremieux / Benjamin Barretaud
NAV	96.93
Share Class Currency	EUR
Share Class Inception Date	30.06.2023
Registration	CH/ES/UK/LU/BE
Quotation	Daily
Domicile	Luxembourg
ISIN	LU2615304495
Bloomberg	MIRSUAH LX
Valoren / WKN	126482223 / -
Lipper ID	-
Target Clients	All Investors
Subscription / Redemption	Daily / Daily
Subscription: Notice / Settlement	0 Business Day / 2 Business Days
Subscription: Notice / Settlement Redemption: Notice / Settlement	•
'	Days 0 Business Day / 2 Business
Redemption: Notice / Settlement	Days 0 Business Day / 2 Business Days
Redemption: Notice / Settlement Mgmt. / Perf. Fees	Days 0 Business Day / 2 Business Days 1.50% / 20.0% High Water Mark
Redemption: Notice / Settlement Mgmt. / Perf. Fees Minimum Investment	Days 0 Business Day / 2 Business Days 1.50% / 20.0% High Water Mark 1 share
Redemption: Notice / Settlement Mgmt. / Perf. Fees Minimum Investment Fund Size (in share class ccy)	Days 0 Business Day / 2 Business Days 1.50% / 20.0% High Water Mark 1 share 671.57 million EUR
Redemption: Notice / Settlement Mgmt. / Perf. Fees Minimum Investment Fund Size (in share class ccy) Fund Legal Type	Days 0 Business Day / 2 Business Days 1.50% / 20.0% High Water Mark 1 share 671.57 million EUR SICAV
Redemption: Notice / Settlement Mgmt. / Perf. Fees Minimum Investment Fund Size (in share class ccy) Fund Legal Type Legal Status	Days 0 Business Day / 2 Business Days 1.50% / 20.0% High Water Mark 1 share 671.57 million EUR SICAV Open-ended

Statistics	Fund	Bench.
Last Month Return (%)	-2.61	-2.53
Last 3 Months Return (%)	-1.41	-0.29
YTD Return (%)	-3.33	-1.79
Return since inception (%)	-3.07	0.84
Annualized Return (since inception) (%)	-	-
Information Ratio (since inception)*	-	
Alpha (since inception) (%)*	-	
Beta (since inception)*	-	
Correlation (since inception)*	-	
Active Share (%)	81.88	
Effective Duration	2.05	1.56
Yield to Maturity (%)	1.30	0.39
Conversion Premium	10.51	16.66
Bond Floor	83.26	87.07
Delta	54.67	50.65
*Based on daily data		

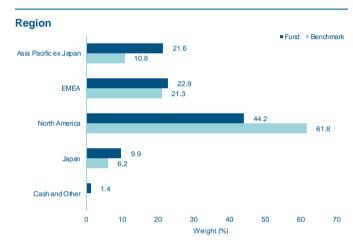
¹ SFDR: Regulation (EU) 2019/2088 on sustainability-related disclosures in the financial services sector

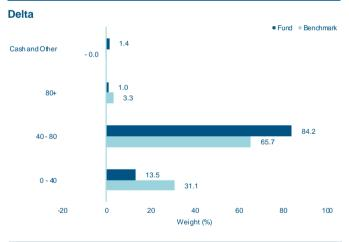
² Scale runs from 1 to 7, with 1 being the lowest and 7 being the highest risk

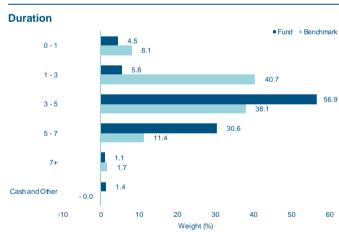
Monthly & Yearly Performances (%)													
	Jan	Feb	Mar	Apr	May	Jun	Jul	Aug	Sep	Oct	Nov	Dec	Year
Fund 2024	-1.94	-0.10	1.33	-2.61									-3.33
Benchmark	-1.51	0.57	1.72	-2.53									-1.79
Fund 2023									-1.93	-2.30	2.41	2.76	0.27
Benchmark									-2.17	-3.21	4.30	4.58	2.68

Portfolio Breakdowns











Top Holdings (total 49 holdings)

Name	Weight (%)
LANTHEUS HOLDINGS INC 2.625% 2027-12	3.0
LIBERTY MEDIA CORP 2.25% 2027-08	3.0
ZTO EXPRESS KY INC 1.5% 2027-09	3.0
LENOVO GROUP LTD 2.5% 2029-08	3.0
KAKAO CORP 2.625% 2029-04	3.0
RAG-STIFTUNG 1.875% 2029-11	3.0
WORKIVA INC 1.25% 2028-08	3.0
AKAMAI TECHNOLOGIES INC 1.125% 2029-02	3.0
DROPBOX INC 0% 2028-03	3.0
HALOZYME THERAPEUTICS IN 1% 2028-08	3.0

Fund Information

Fund Inception Date: 29/05/2013

Management Company

Mirabaud Asset Management (Europe) SA

Custodian: Pictet & Cie (Europe) SA **Auditor:** Ernst & Young Luxembourg

Transfer Agent: FundPartner Solutions (Europe) SA **Administrator:** FundPartner Solutions (Europe) SA

Representative (Switzerland)

Mirabaud Asset Management (Suisse) SA, 29, Boulevard Georges-

Favon, 1204 Geneva, Switzerland

Paying Agent (Switzerland)

Mirabaud & Cie SA, 29, Boulevard Georges-Favon, 1204 Geneva,

Switzerland

Email: marketing@mirabaud-am.com
Website: https://www.mirabaud-am.com/

Information per Share Class			
Name	NAV	Currency	ISIN
Mirabaud - Sustainable Convertibles Global A1H cap. EUR	109.04	EUR	LU2008302882
Mirabaud - Sustainable Convertibles Global A cap. USD	155.31	USD	LU0928190510
Mirabaud - Sustainable Convertibles Global A dist. USD	139.99	USD	LU0972400278
Mirabaud - Sustainable Convertibles Global AH cap. CHF	107.20	CHF	LU1308949921
Mirabaud - Sustainable Convertibles Global AH cap. EUR	130.14	EUR	LU0935157064
Mirabaud - Sustainable Convertibles Global AH cap. GBP	128.59	GBP	LU0978987823
Mirabaud - Sustainable Convertibles Global AH dist. EUR	96.93	EUR	LU2615304495
Mirabaud - Sustainable Convertibles Global DH cap. GBP	136.62	GBP	LU1060797062
Mirabaud - Sustainable Convertibles Global I1H cap. EUR	112.43	EUR	LU2008303005
Mirabaud - Sustainable Convertibles Global I cap. USD	153.15	USD	LU0963989487
Mirabaud - Sustainable Convertibles Global IH cap. CHF	110.23	CHF	LU1325204458
Mirabaud - Sustainable Convertibles Global IH cap. EUR	129.07	EUR	LU0963989560
Mirabaud - Sustainable Convertibles Global IH dist. EUR	88.12	EUR	LU2447545893
Mirabaud - Sustainable Convertibles Global J cap. USD	101.90	USD	LU2496002705
Mirabaud - Sustainable Convertibles Global JH cap. GBP	105.77	GBP	LU2496002887
Mirabaud - Sustainable Convertibles Global N cap. USD	129.63	USD	LU1708487993
Mirabaud - Sustainable Convertibles Global NH cap. CHF	111.57	CHF	LU1708488454
Mirabaud - Sustainable Convertibles Global NH cap. EUR	113.05	EUR	LU1708488298

Risk Information

Investments in debt securities are subject to interest rate, credit and default risk. The fund may invest in emerging markets that may be more volatile and generate higher operational risks than equity markets of well established economies. The fund may invest in lower rated securities that are subject to higher credit risk and are more volatile than higher rated securities. The fund may invest in asset backed instruments that would lose their value if their underlying assets value was to diminish or if their issuer was to default and be unable to meet its contractual obligations. The fund may invest in securities that are less liquid because buyers/sellers are not always in sufficient numbers to trade these securities readily. Financial derivative instruments may be used as part of the investment process, which may increase the fund volatility and expose the fund to the risk of default of its counterparties. Currency forwards will be used to reduce the currency risk generated by investments in share-classes or instruments that are not denominated in the fund base currency. The effectiveness of that hedging process will be subject to counterparty and operational risk. Cash placed in time deposits or money market funds are exposed to their issuer default risk.

IMPORTANT INFORMATION

This marketing material contains or may incorporate by reference information concerning certain collective investment schemes ("funds") which are only available for distribution in the registered countries. It is for your exclusive use only and it is not intended for any person who is a citizen or resident of any jurisdiction where the publication, distribution or use of the information contained herein would be subject to any restrictions. It may not be copied or transferred.

This material is provided for information purposes only and shall not be construed as an offer or a recommendation to subscribe, retain or dispose of fund units or shares, investment products or strategies. Before investing in any fund or pursuing any investment strategy, potential investors should take into account all their characteristics or objectives as well as consult the relevant legal documents. Potential investors are recommended to seek prior professional financial, legal and tax advice. The sources of the information contained within are deemed reliable. However, the accuracy or completeness of the information cannot be guaranteed and some figures may only be estimates. In addition, any opinions expressed are subject to change without notice. There is no guarantee that objectives and targets will be met by the portfolio manager.

All investment involves risks, returns may decrease or increase because of currency fluctuations and investors may lose the amount of their original investment. Past performance is not indicative or a quarantee of future returns.

This communication may only be circulated to Eligible Counterparties and Professional Investors and should not be circulated to Retail Investors for which it is not suitable.

Issued by: in the UK: Mirabaud Asset Management Limited which is authorised and regulated by the Financial Conduct Authority. In Switzerland: Mirabaud Asset Management (Suisse) SA, 29, boulevard Georges-Favon, 1204 Geneva, as Swiss representative. Swiss paying agent: Mirabaud & Cie SA, 29, boulevard Georges-Favon, 1204 Geneva. In France: Mirabaud Asset Management (France) SAS., Spaces 54-56, avenue Hoche, 75008 Paris. In Luxembourg, Italy and Spain: Mirabaud Asset Management (Europe) SA, 6B, rue du Fort Niedergruenewald, 2226 Luxembourg. The Prospectus, the Articles of Association, the Key Investor Information Document (KIID) as well as the annual and semi-annual reports (as the case may be), of the funds may be obtained free of charge from the above-mentioned entities and on the webpage: https://www.mirabaud-am.com/en/funds-list/.Further information on sustainability is available at the following link: https://www.mirabaud-am.com/en/responsibly-sustainable.

Benchmark source: Refinitiv.