

You should read the Prospectus and the Key Investor Information Document (KIID) for each fund in which you want to invest.

Pictet-Europe Index-R EUR

Data as at 31.12.2015

AT A GLANCE

NAV per share	EUR 161,37
Dividend	Reinvested
Size in mio.	EUR 1.545
Number of positions	456

GENERAL INFORMATION

Fund manager	Pictet Asset Management SA / Roland Riat, Jean-Michel Piuz
Custodian bank	Pictet & Cie (Europe) S.A.
Legal status	Sub-fund of the Luxembourg-registered Pictet SICAV
Country of registration	AT, BE, CH, CL, CY, DE, ES, FI, FR, GB, GR, IT, LI, LU, NL, PE, PT, SE, SG
Inception date	2 July 2001
CNMV Authorisation	31 January 2002
Close of fiscal year	30 September
Multiclass	Yes
NAV Valuation	Daily, "forward pricing"
ISIN	LU0130731713
Bloomberg	PIPTFER LX

CHARGES

Entry charge (in favor of the distributor)	Up to 5,00%	
Exit charge (in favor of the distributor)	Up to 3,00%	
Conversion charge (in favor of the distributor)	Up to 2,00%	
Annual Management Fee	0,60%	
Ongoing charges	0,74%	
Minimum Investment Amount	EUR 0	
Performance fee	No performance fee	

* In favour of the distributor

The charges you pay are used to pay the costs of running the Compartment, including the costs of marketing and distributing it. These charges reduce the potential growth of your investment.

The entry, conversion and exit charges shown are maximum figures. In some cases you might pay less - you can find this out from your financial adviser or fund distributor. The ongoing charges figure is based on expenses for the period ending on December 31st, 2014. This figure may vary from year to year. It excludes performance fees and portfolio transaction costs, except in the case of an entry/exit charge paid by the Compartment when buying or selling units/shares in another collective investment undertaking.For more information about charges, please see section "Fund expenses" of the Fund prospectus, which is available at www.pictetfunds.com

INVESTMENT OBJECTIVE

The aim of this sub-fund is to enable investors to participate in the growth of the European equity market by way of a vehicle that accurately reflects MSCI Europe index movements. However, the sub-fund is not required to hold all securities included in the benchmark index.

RISK CONSIDERATIONS

Lower ri	sk				Hig	gher risk	
Typically	/ lower r	ewards		Typically	y higher	rewards	
1	1 2 3		4	5	6	7	

- Historical data, such as that used to calculate the synthetic indicator, might not be a reliable indication of the future risk profile of the Share class.
- The risk category shown is neither a target nor a guarantee and may change over time.
- The lowest risk category does not mean a risk-free investment.
- Equity investments are subject to high price volatility (variations in net asset value of the Share class), but may offer rewards in line with the risks taken, which is why it is in this risk category.
- This value is affected by various factors, including:
 - The Compartment offers no capital guarantee or asset protection measures.
- The Compartment may invest in emerging markets.
 This asset class is subject to political and economic risks which may have a significant impact on the Compartment's performance and volatility.
- Because of our investment approach, the Compartment may be exposed to currency risk.
- The Share class also bears the following risks that are not explained by the synthetic risk indicator:
- Liquidity risk: when market conditions are unusual or a market is characterised by particularly low volumes, the Compartment may encounter difficulties in valuing and/or trading some of its assets, particularly to satisfy large redemption requests.

 Operational risk: the Compartment is subject to the risk of material losses resulting from human error or system failures or incorrect valuation of the underlying securities.
 Counterparty risk: the use of derivatives in the form of contracts with counterparties may imply

 Counterparty risk: the use of derivatives in the form of contracts with counterparties may imply significant losses if a counterparty defaults and cannot honour its liabilities.

• Tracking error risk: this is the risk that the Compartments's performance will be different to that of the Index due to for example and not limited to trading and other operating costs.

.

PERFORMANCE % IN EUR NET OF FEES vs. MSCI Europe

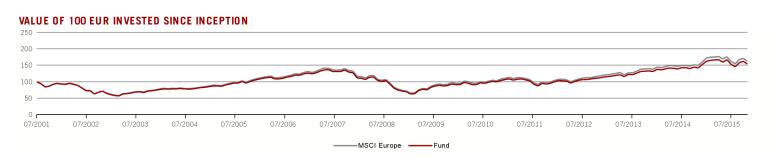
	Fund	Index
MSCI	Cumulati	ve
YTD	7,85%	8,22%
1 month	-5,58%	-5,28%
3 months	4,90%	5,31%
1 year	7,85%	8,22%
3 years	37,0%	38,5%
5 years	47,1%	48,7%
Since inception (02.07.2001)	46,2%	54,7%

YEARLY PERFORMANCE % IN EUR NET OF FEES

	Fund	ndex
	December to Decemb	er
2015	7,85% 8,	22%
2014	6,53% 6,	84%
2013	19,2% 19	9,8%
2012	17,6% 18	3,3%
2011	-8,68% -9,	27%

The MSCI Europe IndexSM is a free float-adjusted market capitalization index that is designed to measure equity market performance of developed markets within the European region. The funds referred to herein are not sponsored, endorsed, or promoted by MSCI, and MSCI bears no liability with respect to any such funds or securities or any index on which such funds are based. The fund's prospectus contains a more detailed description of the limited relationship MSCI has with the management company of the Pictet Asset Management and any related funds.

Past performance is not a reliable indicator of future results, prices of shares and the income from them may fall as well as rise and investors may not get back the amount originally invested. All fund performance data are on a NAV to NAV basis, net income reinvested.

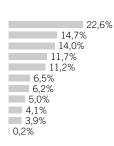


10 LARGEST HOLDINGS

Nestlé Novartis Roche Holding D.Right HSBC Holdings Novo-Nordisk Bayer Reg. BAT Sanofi Anheuser-Busch InBey	3,0% 2,5% 2,4% 1,9% 1,3% 1,3% 1,3% 1,3% 1,3%
GlaxoSmithKline	1,3%

SECTOR BREAKDOWN

Financials Consumer Staples Health Care Consumer Discretionary Industrials Materials Energy Telecommunication Services Information Technology Utilities Cash



GEOGRAPHICAL BREAKDOWN

France

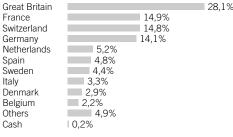
Spain

Italv

Sweden

Others

Cash



Pictet Asset Management SA

Route des Acacias 60, 1211 Geneva 73, SWITZERLAND

Pictet Asset Management Ltd,	Pictet Asset Management Ltd,	Pictet Asset Management Ltd,	Pictet Asset Management Ltd	Pictet Asset Management (Europe)
Zurich Office	Succursale italiana	Sucursal en España	Succursale en France	S.A.
Freigutstrasse 12,	Via della Moscova 3 ,	Calle Hermosilla 11,	34, avenue de Messine,	15, avenue J.F. Kennedy,
8002 Zurich, SWITZERLAND	20121 Milan, ITALY	28001 Madrid, SPAIN	75008 Paris, FRANCE	L1855LUXEMBURG
Pictet Asset Management Ltd,	Pictet Asset Management Ltd,	Pictet Asset Management (Hong	Pictet & Cie (Representative Office)	
Niederlassung Deutschland	Moor House, Level 11,	Kong) Limited	Sheikh Zayed Road	
Neue Mainzer Strasse 1	120 London Wall,	9/F Chater House,	Park Place, 12th Floor	

18 Connaught Road Central,

Hong Kong

Neue Mainzer Strasse 1 60311 Frankfurt am Main GERMANY

120 London Wall GB-London EC2Y 5ET

Tel. 0041 58 323 30 00 - www.pictetfunds.com © Copyright 2016 Pictet - Issued in January 2016

This marketing document is issued by Pictet Asset Management (Europe) S.A. It is neither directed to, nor intended for distribution or use by, any person or entity who is a citizen or resident of or located in any locality, state, country or jurisdiction where such distribution, publication, availability or use would be contrary to law or regulation. Only the latest version of the fund's prospectus, regulations, key Investor Information Document annual and semi-annual reports may be relied upon as fund the basis for investment decisions. These documents are available on www.pictetfunds.com or at Pictet Asset Management (Europe) S.A., 15 Avenue J.F. Kennedy, L-1855 Luxembourg.

PO Box 125567

Dubai, UNITED ARAB EMIRATES

The information and data presented in this document are not to be considered as an offer or solicitation to buy, sell or subscribe to any securities or financial instruments.

Information and estimates contained in this document reflect a judgment at the original date of publication and are subject to change without notice. Pictet Asset Management (Europe) S.A. has not taken any steps to ensure that the securities referred to in this document are suitable for any particular investor and this document is not to be relied upon in substitution for the exercise of independent judgment. Tax treatment depends on the individual circumstances of each investor and may be subject to change in the future. Before making any investment decision, investors are recommended to ascertain if this investment is suitable for them in light of their financial knowledge and experience, investment goals and financial situation, or to obtain specific advice from an industry professional.

In case the fund has ever changed its benchmark, all historical benchmarks will be indicated in this document and the lndex performances shown in the table will be chain-linked performances of all historical benchmarks of the fund. The value and income of any of the securities or financial instruments mentioned in this document may fall as well as rise and, as a consequence, investors may receive back less than originally invested. Risk factors are listed in the fund's prospectus and are not intended to be reproduced in full in this document. Past performance is neither guarantee nor a reliable indicator of future results. Performance data does not include the commissions and fees charged at the time of subscribing for or redeeming shares. Historical

statistics are calculated over 3 years. NAVs relating to dates on which shares are not issued or redeemed (*non-trading NAVs") may be published here. They can only be used for statistical performance measurements and calculations or commission calculations and cannot under any circumstances be used as a basis for subscription or redemption orders. This marketing material is not intended to be a substitute for the fund's full documentation or for any information which investors should obtain from their financial intermediaries acting in relation to their investment in the fund or funds mentioned in this document. For hedged shareclasses, only the compartment's consolidation currency is hedged into the shareclass currency. Foreign exchange exposure, resulting from assets in the portfolio which are not denominated in the consolidation currency, can remain.