

30 APRIL 2024

Weighted average maturity (WAM)**

CR-EUR - Eur | Fixed Income - Money Market - Money Market

1,860 M€ Morningstar™ Category: Assets Under Management 1 2 3 4 5 6 7 71.44€ EUR Money Market NAV per Unit Risk scale (1) Evolution vs M-1 0.21€ Rating at 1/31/24 SEDR Classification² Countries in which the fund is authorised for distribution to the public: FR II IT CHE DEU AUT ESP LUX PORTFOLIO MANAGERS INVESTMENT STRATEGY ODDO BHF Money Market is a money market fund which focuses on ensuring ongoing liquidity and the Matthias Baver highest possible level of security. In addition, the fund invests predominantly in covered bonds, bonds from MANAGEMENT COMPANY public issuers. Benchmark: Nil ODDO BHF AM GmbH **KEY FEATURES** Net annual performance (12-months rolling) 04/14 04/15 04/16 04/18 from 04/17 04/1904/20 04/21 04/2204/23 Recommended investment horizon: 3 months Inception date (1st NAV): 10/4/94 to 04/15 04/16 04/17 04/18 04/19 04/20 04/21 04/22 04/23 04/24 Inception date of the fund: 10/1/94**FUND** 0.1% -0.2% -0.3% -0.4% -0.6% -0.6% -0.5% -0.7% 0.6% 3.3% Legal structure Calendar performance (from January 01 to December 31) ISIN code DE0009770206 2016 2017 2023 Bloomberg code FTACCDM GR 2015 2018 2019 2020 2021 2022 Dividend policy Accumulation unit **FUND** -0.1% -0.2% -0.4% -0.6% -0.5% -0.5% -0.6% -0.3% 2.9% Minimum (initial) 100 EUR investment Cumulative and annualized net returns Management company Annualized performance Cumulative performance (by delegation) Subscriptions/ 10 YTD 10 years 3:30pm, D 1 month 1 vear 3 years 5 vears years redemptions Valuation **FUND** 0.8% 1.1% 0.4% 0.3% 1.1% 3.3% 3.2% 2.1% Management fees 0.225% p.a. Past performance is not an indication of future results. Performance may vary over time. Performance fees N/A Annualized volatility Subscription fees Nil 1 vear 3 years 5 years 10 years Redemption fees Nil **FUND** Management fees and 0.1% 0.5% 0.5% 0.4% 019% other administrative or operating costs Transaction fees received by the Management Company 5 Years -0.57 Sharpe ratio -0.46 Technical and risk indicators* Weighted average life (WAL)** **197.1** days

86.6 days

^{**}REGULATION (EU) 2017/1131 OF THE EUROPEAN PARLIAMENT AND OF THE COUNCIL of 14 June 2017 on money market funds Article 2 \$19 and \$20.

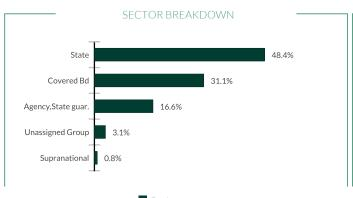
^{*}The glossary of indicators used is available for download on www.am.oddo-bhf.com in the FUNDS section. | Sources: ODDO BHF AM SAS, Bloomberg, Morningstar® Sustainalytics provides company-level analysis used in the calculation of Morningstar's Sustainability Score.

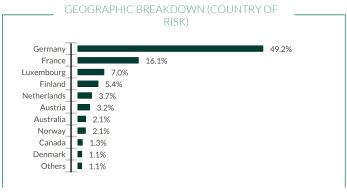
⁽¹⁾ The summary risk indicator (SRI) is a guide to the level of risk of this product compared to other products. It shows how likely it is that the product will lose money because of movements in the market or because we are not able to pay you. It rangesfrom 1 (low risk) to 7 (high risk). This indicator is not constant and will change according to the fund's risk profile. The lowest category does not mean risk-free. Historical data, such as that used to calculate the SRI, may not be a reliable indications of the fund's future risk profile. There is no guarantee that the investment objectives in terms of risk will be achieved. (2) Information on the EU Sustainable Finance Disclosure Regulation (SFDR) can be found in the SFDR classification(2) section of the document.

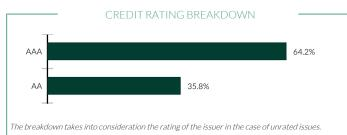


30 APRIL 2024

CR-EUR - Eur | Fixed Income - Money Market - Money Market







Weighted carbon intensity (tCO2e / €m turnover)			
	FUND		
Weighted carbon intensity	1.7		
Coverage ratio	100.0%		

Source MSCI. We use scopes 1 (direct emissions) and 2 (indirect emissions related to electricity, heat or steam consumption) to calculate the carbon intensity, expressed in tonnes of CO2 equivalent per million € of revenues.Cash and derivatives are not covered.

Carbon metrics methodology: see details on page 4

Main portfolio issuers				
	Weight in the fund (%)	Country	Sector	MSCI ESG rating
State of Rhineland-Palatinate	12.74	Germany	State	AA
Government of France	9.61	France	State	
Münchener Hypothekenbank eG	6.23	Germany	Covered Bd	AA
EUROPEAN UNION	5.86	Luxembourg	State	
DZ HYP AG	5.81	Germany	Covered Bd	AA

 $^{^{**}}$ rebased on the rated part of the fund | rating according to MSCI from CCC (High Risk) to AAA (Strong Opportunity). ©2021 MSCI ESG Research LLC. Reproduced by permission.



30 APRIL 2024

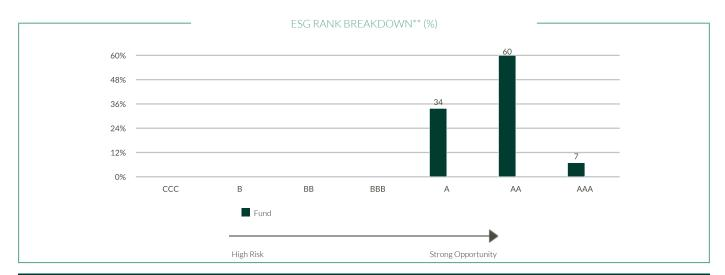
CR-EUR - Eur | Fixed Income - Money Market - Money Market

SUSTAINABLE REPORT - OVERVIEW

ESG Rating					
	FUND	ESG investment universe			
	Apr 24	Apr 24			
ESG Quality Score	7.3				
MSCI ESG rating	AA	-			
ESG coverage**	100.0%	-			

WEIGHTED AVERAGE E,S AND G RANK* 6.2

ESG investment universe:



TOP 5 ESG rank							
	Sector	Country	Weight in the fund (%)	MSCI ESG rating			
Berlin Hyp AG	Covered Bd	Germany	1.43	AAA			
DNB BOLIGKREDITT AS	Covered Bd	Norway	1.32	AAA			
The Bank of Nova Scotia	Covered Bd	Canada	1.25	AAA			
EIKA BOLIGKREDITT AS	Covered Bd	Norway	0.76	AAA			
NORDIC INVESTMENT BANK	Supranational	Supranational	0.54	AAA			
Subtotal top 5	-	-	5.30	-			

^{*}ESG rank at the end of the period.

 $^{^{**} \} rebased \ on \ the \ rated \ part \ of \ the \ fund \ | \ rating \ according \ to \ MSCI \ from \ CCC \ (High \ Risk) \ to \ AAA \ (Strong \ Opportunity).$ ©2021 MSCI ESG Research LLC. Reproduced by permission.




30 APRIL 2024

CR-EUR - Eur | Fixed Income - Money Market - Money Market

SUSTAINABLE REPORT - METHODOLOGY

ODDO BHF AM considers that measuring the environmental, social and governance impact of an investment is an essential step in disseminating good practices in ESG integration. To do this, it is imperative to have reliable, simple quantitative criteria (no reprocessing) and to allow comparison between portfolios regardless of their composition (large vs midcaps, geographical and sectoral diversity).

The choice of indicators is therefore crucial for the relevance of impact measurement. The data for the environmental indicators come from our external non-financial analysis provider, MSCI. We systematically indicate the availability of the data at the level of the portfolio and its benchmark.



 $Carbon\ metrics\ methodology: We\ updated\ our\ methodology\ of\ carbon\ intensity\ calculation.$ Starting January 31st, 2023, when reported carbon values are unavailable or inconsistent, estimated carbon values are used. The estimations are based on average carbon value (scope 1+2 emissions) of sectoral peers as a function of revenues



30 APRIL 2024

CR-EUR - Eur | Fixed Income - Money Market - Money Market

RISKS:

The fund is exposed to the following risks: operational risks including custody risk, credit risk, Sustainability risk

SFDR CLASSIFICATION²

The EU Sustainable Finance Disclosure Regulation (SFDR) is a set of EU rules which aim to make the sustainability profile of funds transparent, more comparable and better understood by end investors. Article 6: The management team does not consider sustainability risks or adverse effects of investment decisions on sustainability factors in the investment decision making process. Article 8: The management team addresses sustainability risks by integrating ESG crietral (Environment and/or Social and/or Governance) into its investment decision making process. Article 9: The management team follows a strict sustainable investment objective that significantly contributes to the challenges of the ecological transition, and addresses Sustainability Risks through ratings provided by the Management Company's external ESG data provider.

DISCLAIMER

This document has been drawn up by ODDO BHF AM GmbH.Potential investors should consult an investment advisor before subscribing to the fund. The investor is informed that the fund presents a risk of capital loss, but also many risks linked to the financial instruments/strategies in the portfolio. In case of subscription, investors must read the Key Information Document (KID) and the fund's prospectus in order to acquaint themselves with the detailed nature of any risks incurred and all costs. The value of the investment may vary both upwards and downwards and may not be returned in full. The investment must be made in accordance with investors' investment objectives, their investment horizon and their capacity to deal with the risk arising from the transaction. ODDO BHF AM GmbH cannot be held responsible for any direct or indirect damages resulting from the use of this document or the information contained in it. This information is provided for indicative purposes and may be modified at any moment without prior notice. Any opinions presented in this document result from our market forecasts on the publication date. They are subject to change according to market conditions and ODDO BHF AM GmbH shall not in any case be held contractually liable for them. The net asset values presented in this document are provided for indicative purposes only. Only the net asset value marked on the transaction statement and the securities account statement is authoritative. Subscriptions and redemptions of mutual funds are processed at an unknown asset value.

A summary of investor rights is available free of charge in electronic form in English language on the website at: https://am.oddo-bhf.com/france/en/non_professional_investor/infos_reglementaire_gmbh. The fund may have been authorized for distribution in different EU member states. Investors are advised to the fact that the management company may decide to withdraw with the arrangements it has made for the distribution of the units of the fund in accordance with Article 93a of Directive 2009/65/EC and Article 32a of Directive 2011/61/EU.

The Key Information Document (DEU, FR, GB, ITL) and the prospectus (DEU, FR, GB) are available free of charge from ODDO BHF AM GmbH or at am.oddo-bhf.com or at authorized distributors. The annual and interim reports are available free of charge from ODDO BHF AM GmbH or on its internet site am.oddo-bhf.com.

The complaints handling policy is available on our website am.oddo-bhf.com in the regulatory information section. Customer complaints can be addressed in the first instance to the following e-mail address: service_client@oddo-bhf.com. If the fund is licensed for sale in Switzerland, the representative there is ACOLIN Fund Services AG, Leutschenbachstrasse 50 - 8050 Zurich, Switzerland. Paying agent is ODDO BHF (Switzerland) Ltd., Schulhausstrasse 6, 8027 Zurich, Switzerland. Further useful information regarding the fund, the Sales Prospectus including the Fund Rules, the Key Information Document as well as the annual and half-yearly reports will also be available there free of charge and in the German language.

If ODDO BHF Asset Management GmbH receives any rebates on the management fee of target funds or other assets, ODDO BHF Asset Management GmbH undertakes to fully remit such payment to the investor or the fund. If ODDO BHF Asset Management GmbH performs services for an investment product of a third party, ODDO BHF Asset Management GmbH will be compensated by the relevant company. Typical services are investment management or sales activities for funds established by a different investment management company. Normally, such compensation is calculated as a percentage of the management fee (up to 100%) of the respective fund, calculated on the basis of such fund's assets managed or distributed by ODDO BHF Asset Management GmbH. This may result in the risk that the investment advice given may not be consistent with the investor's interest. The amount of the management fee is published in the prospectus of the respective fund. Further details are available upon request. It is further intended solely for persons based in countries in which the respective funds are registered for distribution or in which such registration is not required. The shares of the fund have not been registered under the United States Securities Act of 1933, as amended (the "1933 Act"); they may therefore not be publicly offered or sold in the United States of America or to US citizens or any US residents. This publication is intended as marketing instrument and does not satisfy the statutory requirements regarding the impartiality of a financial analysis, and the financial instruments concerned are not subject to any prohibition of trading in advance of the publication of this presentation. Copyright © Morningstar, Inc. All Rights Reserved. The information, data, analyses and opinions with reference to Morningstar contained herein (1) include the confidential and proprietary information of Morningstar, (2) may not be copied or redistributed, (3) do not constitute investment advice offered by Morningstar, (4) are provided solely for informational purposes and therefore are not an offer to buy or sell a security, and (5) are not warranted to be correct, complete or accurate. Except as otherwise required by law, Morningstar shall not be responsible for any trading decisions, damages or other losses resulting from, or related to, this information, data, analyses or opinions or their use. This report is supplemental sales literature, and therefore must be preceded or accompanied by a prospectus and disclosure statement. STOXX Limited ("STOXX") is the source of any aforementioned STOXX index and the data comprised therein. STOXX has not been involved in any way in the creation of any reported information and does neither warrant nor assume any liability whatsoever - including without limitation the accuracy, adequateness, correctness, completeness, timeliness, and fitness for any purpose – with respect to any reported information. Any dissemination or further distribution of any such information pertaining to STOXX is prohibited.

Although ODDO BHF Asset Management and its information providers, including without limitation, MSCI ESG Research LLC and its affiliates (the "ESGParties"), obtain information (the "Information") from sources they consider reliable, none of the ESG Parties warrants or guarantees the originality, accuracy and/or completeness, of any data herein and expressly disclaim all express or implied warranties, including those of merchantability and fitness for a particular purpose. The Information may only be used for your internal use, may not be reproduced or re-disseminated in any form and may not be used as a basis for, or a component of, any financial instruments or products or indices. Further, none of the information can in and of itself be used to determine which securities to buy or sell or when to buy or sell them. None of the ESG Parties shall have any liability for any errors or omissions in connection with any data herein, or any liability for any direct, indirect, special, punitive, consequential or any other damages (including lost profits) even if notified of the possibility of such damages. ©2021 MSCI ESG Research LLC. Reproduced by permission.

ODDO BHF AM GmbH Commercial Register: HRB 11971 local court of Düsseldorf –Regulated and supervised by: BundesanstaltfürFinanzdienstleistungsaufsicht("BAFin") – Value added tax identification number (Ust-Id-Nr.): DE 153 144878, Herzogstrasse15 –40217 Düsseldorf –Phone: +49 211 23924 01 Gallusanlage 8 - 60329 Frankfurt am Main –Phone: +49 (0)69 920 50-0 AM.ODDO-BHF.COM