Dexia Bonds High Spread



Class(*): Classic

Share type: Cap. (EUR)

Risk scale

Risk class

0 1 2 3 4 5 6

The risk class is provided for information purposes only and is as at 31.12.2009 and calculated using the BEAMA method (viewable on www.beama.be) on a risk scale from 0 (lowest) to 6 (highest).

Characteristics

Sicav under Luxembourg law with subfunds

Legal form

AUT, FRA, DEU, IRL, ITA, LUX, PRT, ESP, SWE, CHE

Available share type	Cap., Dis.
Currency	EUR
NAV calculation	Daily (D)

Additional information supplied by the distributor

The information included in this document is complementary to that in the fund prospectus, a document supplied by the distributor to the investor. The distributor will provide any additional information required for the investor to feel that he disposes of all the information he needs to make the right investment decision, especially as regards (a) the advantages receivable from or payable to the distributor, with respect to the transaction in question, and (b) the adequacy of the match between the UCITS and the investor's risk profile.

Principal holdings (%)

Title	Sector	Weight
REXEL SA 8.25% 15/12/16	Industr.goods & services	3,0
NALCO COMP 9% 15/11/13	Chemicals	3,0
AGCO CORP 6.875%	Construction & Materials	3,0
ROCKWOOD S 7.625%	Chemicals	3,0
ISS HOLDIN 8.875% 15/05/16	Industr.goods & services	2,9
NORDIC TEL E3R+5.5%	Telecommunications	2,6
NEXANS SA 5.75% 02/05/17	Industr.goods & services	2,5
CEDC FIN C 8.875% 01/12/16	Food & Beverage	2,4
SPCM SA 8.25% 15/06/17	Chemicals	2,2
ZIGGO BOND 8% 15/05/18	Telecommunications	2,2

Investment strategy

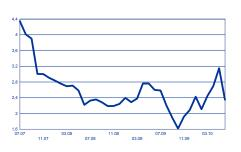
Dexia Bonds High Spread, subfund of the Dexia Bonds sicav, operates an active bond picking selection process across the European and US High Yield investment universe. Its reference portfolio breaks into 75% of High Yield bonds and 25% of Investment Grade bonds.

NAV evolution (absolute value) since 7 years in EUR

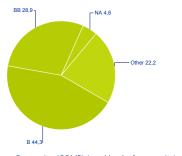


Past performances listed in this document are no guarantee of future results, nor are performances guaranteed not to fluctuate over time. The NAVs listed above are supplied by Accounts and take into account any restructuring undergone by the subfund.

Modified Duration evolution

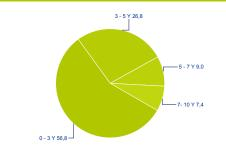


Rating* allocation (%)

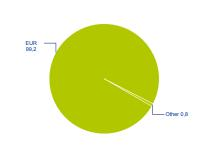


 * The Bloomberg Composite (COMP) is a blend of a security's MOODY'S, S&P, FITCH, and DBRS ratings. The NA mention means that there is no COMP-rating available.

Mean maturity breakdown (%)



Currency allocation (%)



© Dexia Asset Management

Should performance be expressed in a currency other than the official currency of the investor's country of residence, the returns could increase or decrease subsequent to currency fluctuation.

The investor is invited to consult the fund prospectus, which outlines the inherent risks. The prospectus, the simplified prospectus, the latest annual report and other fund-related information are available on www.dexia-am.com.

A glossary is on the same site.

Dexia Bonds High Spread



Class(*): Classic

Share type: Cap. (EUR)

Practical information

	Cap.	Dis.	
1st NAV at	03.02.2003	03.02.2003	
1st NAV (EUR)	100,00	100,00	
NAV per share on 30.06.2010 (EUR)	135,22	106,02	
Total net assets (M EUR)	20,32		
Latest dividend distributed (EUR)		2,10	
Last dividend date		07.05.2010	
Subscription fees (max.) (%)	2,50	2,50	
Redemption fees (%)	0,00	0,00	

Financial services

www.dexia-bil.lu.

ISIN Code

Luxembourg Dexia Banque Internationale à Luxembourg, 69. route d'Esch, L-2953 Luxembourg

A full list with all entities in charge of financial service in different countries is available on: www.dexia-am.com.

LU0151324422 LU0151324851

Information on terminology, class (*), risk class, duration etc. is available in the section « glossary » and at the intermediary in charge with the financial services. Emission prospect, short emission prospect, last periodical report, the Belgian appendix, information on risk class, duration evolution, ratings and also a rate list are available free of charge at each intermediary in charge with the financial services, and also on our website www.dexia-am.com.

Annual performance of last 6 exercices (costs/taxes excluded) in EUR (%)



Data on December 31 (year book closure)

Annualised performances on 30.06.2010 (%)

Performances	1 year	3 years	5 years	10 years	Since inception
Class C Cap (EUR)	15,67	0,85	2,04	-	4,16

Average cumulated performances, based on annual calculation of costs and taxes

Performances are based on historical data, which may not provide any guarantee whatsoever of future performances and do not take account of possible mergers of UCITS or parts of investment companies.

Manager's comment

The comments on this fund are available on the website www.dexia-am.com.

Subfund's risk profile

To better understand the fund's risk profile, investors are asked to consider, in addition to their risk category, the risks that are inherent to the investment strategy as described in the prospectus. Investors should be aware that the fund's value may decrease, particularly due to its exposure to the following main risks:

- Interest rate risk, i.e., fluctuations in interest rates.
- Credit risk: default or downgrade of the credit rating of a fund issuer or counterparty. Because higher yields are sought via partial investment in high yield bonds, the fund will invest in issuers having a higher probability of default.
- Currency risk, i.e., the variation in exchange rates between the various investment currencies and the fund's valuation currency.
- Liquidity risk: some market conditions can prevent the sale of fund positions at valuation prices. This is all the truer as high yield bonds are generally less liquid than high grade bonds.
- Derivatives and related risks, such as their sophistication, higher volatility and possible use of leverage.

© Dexia Asset Management

The present document is published for information purposes only. Its purpose is not to provide investment advice, nor will it acknowledge any transaction effected, unless explicitly stated otherwise. The information in this document has been submitted to us from various sources. Dexia Asset Management chooses its sources and transmits the information with the greatest care. Nevertheless, these sources or processes may not be considered, a priori, error- or omission-free. This document may only be reproduced with the prior written consent of Dexia AM. Dexia AM's intellectual property rights have, at all times, to be respected.