

Summary of fund objective

The Fund aims to generate positive social impact, as well as to achieve long-term capital growth. The Fund integrates an environmental, social and governance (ESG) approach with a particular thematic focus on social objectives. For the full objectives and investment policy please consult the current prospectus.

Key facts







Erhard Radatz Managed fund since September 2020



Tim Herzig Managed fund since November 2022

Share class launch 30 June 2004

Original fund launch 1 30 June 2004

Legal status

Luxembourg SICAV with UCITS status

Share class currency

FUR

Share class type

Accumulation

Fund size

EUR 13.56 mn

Reference Benchmark ²

MSCI World Index (Net Total Return)

Bloomberg code

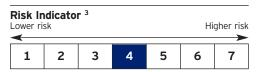
INVGEEC LX

ISIN code

LU0194780507

Settlement date

Trade Date + 3 Days



Invesco Social Progress Fund

C-Acc Shares

31 March 2024

This marketing communication is for Professional investors in Continental European countries as defined in the important information section, Jersey, Guernsey and Dubai. Investors should read the legal documents prior to investing. This document may also be used by financial intermediaries in the United States as defined in the important information section.

Investment risks

For complete information on risks, refer to the legal documents. The value of investments and any income will fluctuate (this may partly be the result of exchange rate fluctuations) and investors may not get back the full amount invested. The lack of common standards may result in different approaches to setting and achieving ESG objectives. In addition, the respect of the ESG criteria may cause the Fund to forego certain investment opportunities.

Fund Strategy

The Fund invests in global companies which contribute positively to the United Nations Sustainable Development Goals (SDGs). The portfolio integrates an environmental, social and governance (ESG) approach with a particular thematic focus on social objectives. A strict set of social-focused filters, e.g. exclusions based on controversial activities and a best-in-class approach, is combined with a highly structured investment approach based on revenues derived from social goods and services. The investment manager also systematically controls for financial criteria such as the quality, momentum and value of a company and integrates liquidity and diversification constraints.

Past performance does not predict future returns. Each period starts at the end of the indicated month. The first indicated month may not represent a full month and may start only on the launch/restructuring date indicated in the headline.



Cumulative performance*									
in %	YTD	YTQ	1 month	1 year	3 years	Since inception			
Fund	9.41	9.41	3.31	19.88	-	20.25			
Benchmark	11.36	11.36	3.42	25.85	-	28.47			

Calendar year performance*									
in %	2019	2020	2021	2022	2023				
Fund	-	-	-	-	10.98				
Renchmark	-	_	_	_	19 60				

Standardised rolling 12 month performance* 03.14 03.15 03.16 03.17 03.18 03.19 03.20 03.21 03.22 03.23 in % 03.16 03.18 03.19 03.20 03.21 03.15 03.17 03.22 03.23 03.24

Fund 0.00 19.88 Benchmark 0.00 25.85 The performance data shown does not take account of the commissions and costs incurred on the issue and

redemption of units. Returns may increase or decrease as a result of currency fluctuations. The investment

concerns the acquisition of units in an actively managed fund and not in a given underlying asset.

^{*}Source: © 2024 Morningstar. Indexed performance: Performance of an investment of 100 in share class currency. Gross income re-invested to 31 March 2024 unless otherwise stated. All performance data on this factsheet is in the currency of the share class. Reference Benchmark Source: RIMES. The benchmark index -1/3is shown for performance comparison purposes only. The Fund does not track the index.

Invesco Social Progress Fund

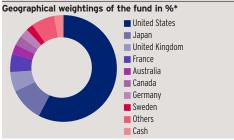
C-Acc Shares

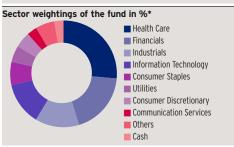
31 March 2024

Holdings and active weights*					(total holdings: 263)
Top 10 holdings	%	Top 10 overweight	+	Top 10 underweight	-
Merck	4.2	Merck	3.7	Apple	3.9
Johnson & Johnson	3.4	Johnson & Johnson	2.9	Nvidia	3.4
Abbott Laboratories	2.0	Waste Management	1.8	Amazon	2.6
Microsoft	2.0	Amgen	1.7	Microsoft	2.6
Amgen	2.0	Abbott Laboratories	1.7	Meta Platforms 'A'	1.7
Waste Management	1.9	Stryker	1.6	Alphabet 'A'	1.4
Stryker	1.8	Medtronic	1.3	Alphabet 'C'	1.2
JPMorgan Chase	1.6	Sanofi	1.2	Eli Lilly	1.0
Medtronic	1.5	Bristol-Myers Squibb	1.2	Broadcom	0.9
Sanofi	1.4	Intuitive Surgical	1.1	Berkshire Hathaway 'B'	0.8

Average weighted market capitalisation

Median market capitalisation





NAV and fees
Current NAV EUR 38.36
12 month price high EUR 38.36 (28/03/2024)
12 month price low EUR 31.79 (30/10/2023)
Minimum investment ⁴ EUR 800,000
Entry charge Up to 5.00%
Annual management fee 0.6%
Ongoing charges 5

0.90%

Geographical weightings*			Sector weightings*			
in %	Fund	Bench mark	in %	Fund	Bench mark	
United States	57.7	71.5	Health Care	26.4	12.0	
Japan	10.3	6.1	Financials	19.0	15.4	
United Kingdom	6.0	2.8	Industrials	13.3	11.2	
France	5.5	2.9	Information Technology	13.0	23.7	
Australia	3.0	2.1	Consumer Staples	7.0	6.5	
Canada	2.8	3.0	Utilities	5.0	2.4	
Germany	2.7	2.2	Consumer Discretionary	4.7	10.7	
Sweden	2.2	0.8	Communication Services	3.1	7.4	
Others	7.1	8.4	Others	5.8	10.6	
Cash	2.8	0.0	Cash	2.8	0.0	

Source: *Invesco. Costs may increase or decrease as result of currency and exchange rate fluctuations. Consult the legal documents for further information on costs. Portfolio weightings and allocations are subject to change. The weightings for each breakdown are rounded to the nearest tenth or hundredth of a percent; therefore, the aggregate weights for each breakdown may not equal 100%. The top 10 overweight and underweight positions represent the largest weighting differences between the fund and the benchmark. A discretionary cap on multiple components of the total costs is maintained. This discretionary cap may positively impact the performance of the Share Class.

EUR 164.39 bn

EUR 26.37 bn

Invesco Social Progress Fund

C-Acc Shares
31 March 2024

Important Information

¹The Original Fund Launch date relates to the previous fund named: Invesco European Growth Equity Fund, which was renamed to Invesco Pan European Structured Responsible Equity Fund on 11 April 2019 and to Invesco Social Progress Fund on 7 November 2022 and the track record restarted on that date.

²Previous Benchmark: MSCI Europe Index (Net Total Return) up to 6 November 2022.

³The Risk Indicator is subject to change and is correct based on the data available at the time of publication.

⁴The minimum investment amounts are: USD 1,000,000 / EUR 800,000 / GBP 600,000 / CHF 1,000,000 / SEK 7,000,000. Please contact us or refer to the most up to date Prospectus for details of minimum investment amounts in other currencies.

⁵The Ongoing Charges figure includes the annual management fee and other administrative or operating costs. It is a percentage of the value of your investment per year. This is an estimate based on actual costs over the last year. It excludes portfolio transaction costs except in the case of an entry or exit charge paid by the Fund when buying or selling shares/units in another fund.

This marketing communication is exclusively for use by Professional investors in Continental Europe, Jersey, Guernsey and Dubai. This communication may also be used by financial intermediaries in the United States as defined below. It is not intended for and should not be distributed to the public. For the purpose of the distribution of this document, Continental Europe is defined as Austria, Switzerland, Germany, Spain, Finland, France, Italy, Luxembourg, Netherlands, Norway, Sweden. By accepting this material, you consent to communicate with us in English, unless you inform us otherwise. Data as at 31 March 2024, unless otherwise stated.

This is marketing material and not financial advice. It is not intended as a recommendation to buy or sell any particular asset class, security or strategy. Regulatory requirements that require impartiality of investment/investment strategy recommendations are therefore not applicable nor are any prohibitions to trade before publication. Views and opinions are based on current market conditions and are subject to change. For information on our funds and the relevant risks, refer to the Key Information Documents/Key Investor Information Documents (local languages) and Prospectus (English, French, German, Spanish, Italian), and the financial reports, available from www.invesco.eu. A summary of investor rights is available in English from www.invescomanagementcompany.lu. The management company may terminate marketing arrangements. Not all share classes of this fund may be available for public sale in all jurisdictions and not all share classes are the same nor do they necessarily suit every investor. Any investment decision should take into account all the characteristics of the fund as described in the legal documents. For sustainability related aspects, please refer to: https://www.invescomanagementcompany.lu/lux-manco/literature.

© 2024 Morningstar. All rights reserved. The information contained herein: (1) is proprietary to Morningstar and/or its content providers; (2) may not be copied or distributed; and (3) is not warranted to be accurate, complete or timely. Neither Morningstar nor its content providers are responsible for any damages or losses arising from any use of this information.

Issued by Invesco Management S.A., President Building, 37A Avenue JF Kennedy, L-1855 Luxembourg, regulated by the Commission de Surveillance du Secteur Financier, Luxembourg. **Jersey:** Consent under the Control of Borrowing (Jersey) Order 1958 (the "COBO Order") has not been obtained for the circulation of this document. The offer that is the subject of this document may only be made in Jersey where it is valid in the United Kingdom. **In Guernsey the fund can only be promoted to Professional Clients. Switzerland:** Issued in Switzerland by Invesco Asset Management (Schweiz) AG, who act as representative for the funds distributed in Switzerland. Paying agent in Switzerland: BNP PARIBAS, Paris, Zurich Branch, Selnaustrasse 16 8002 Zürich. The Prospectus, Key Information Document, and financial reports may be obtained free of charge from the Representative. The funds are domiciled in Luxembourg. **Dubai:** Issued for Professional Clients only by Invesco Asset Management Limited, Index Tower Level 6 - Unit 616, P.O. Box 506599, Al Mustaqbal Street, DIFC, Dubai, United Arab Emirates. Regulated by the Dubai Financial Services Authority. **Additional information for financial intermediaries in the United States:** This document is intended for distribution to US financial intermediaries for informational purposes and in relation to their activities with offshore clients only. The Funds are not registered under any US securities law, and may not be offered or sold directly or indirectly in the US, its territories or possessions, nor to any US persons, citizens or residents. The Fund must not be marketed on US soil. Issued in the US by Invesco Distributors, Inc., 11 Greenway Plaza, Suite 1000, Houston, Texas 77046, USA. Invesco Distributors, Inc. is the appointed US sub-distributor of the Invesco Funds SICAV. All entities are indirect, wholly owned subsidiaries of Invesco Ltd.

ESG Supplement

31 March 2024

ESG Characteristics

The Invesco Social Progress Fund (the fund) aims to provide exposure to companies that are characterized by strong social characteristics and the goal to strive for positive impact. The companies that form the portfolio are active in fields that are aligned with the United Nations Sustainable Development Goals (UN SDG), an agenda that aims to be a blueprint for global peace and prosperity. The Fund combines a strict set of filters to avoid investments with potential negative impact with a systematic maximization of alignment with social objectives aligned with the UN SDGs

SFDR (see Glossary)

The fund complies with article 9 of SFDR (the EU's Sustainable Finance Disclosure Regulation) in that it has sustainable investment or a reduction in carbon emissions as its objective. More information is available at www.invescomanagementcompany.lu.

Invesco's Commitment to ESG

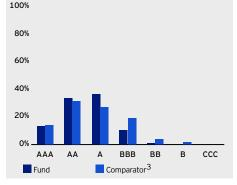
Invesco has an investment-led ESG approach. We provide a comprehensive range of ESG focused capabilities that enable clients to express their values through investing. We also integrate financially material ESG considerations across our investment platform, taking into account critical factors that help us deliver strong outcomes to clients.

ESG Characteristics ¹	Fund	Comparator ³
ESG Fund Rating (AAA-CCC)	AA	А
ESG Quality Score (0-10)	7.2	6.9
Environmental Pillar Score	6.5	6.1
Social Pillar Score	4.9	5.0
Governance Pillar Score	6.1	5.8
ESG % Coverage	97.0	99.9

Carbon Characteristics ²	Fund	Comparator ³
Financed Emissions Scope 1 + 2 (tCO ₂ e)	343.2	527.3
Financed Emissions Scope 1 + 2 + 3 (tCO ₂ e)	4,803.2	6,879.4
Relative Carbon Footprint (tCO ₂ e/EUR M invested)	26.0	38.9
Wtd Avg Carbon Intensity (tCO ₂ e/EUR M sales)	64.8	94.2
% Carbon Coverage (excluding cash)	97.3	99.9

MSCI ESG Rating Distribution¹

This shows the distribution of ESG ratings across the underlying funds from AAA (best) to CCC (worst).



ESG Trend Momentum¹

The percentage of holdings held by the Fund that have improved their ESG Rating, (positive), have no change (stable) or worsened (negative) since the previous rating.

Trend	Fund	Comparator ³
Positive	9.3%	13.0%
Stable	74.1%	74.1%
Negative	16.4%	12.7%
Unrated	0.2%	0.2%

ESG Rating Distribution by Sector ^{1, 4}	AAA	AA	Α	BBB	ВВ	В	CCC	NR
Communication Services	0.8%	0.9%	0.9%	0.5%	-	-	-	-
Consumer Discretionary	0.9%	1.9%	0.3%	0.1%	1.1%	-	-	-
Consumer Staples	1.1%	2.2%	2.4%	0.8%	-	-	-	-
Energy	-	-	-	-	-	-	-	-
Financials	2.1%	8.3%	5.2%	1.6%	-	-	-	-
Health Care	1.1%	4.9%	13.6%	6.3%	0.3%	-	-	-
Industrials	2.8%	4.0%	5.5%	0.2%	0.3%	-	-	-
Information Technology	2.2%	6.8%	4.4%	1.0%	-	-	-	-
Materials	0.9%	1.2%	0.7%	0.1%	-	-	-	-
Real Estate	0.8%	0.8%	1.2%	0.1%	< 0.1%	-	_	-
Utilities	0.8%	2.2%	2.0%	-	-	-	-	-
Other	-	0.5%	0.8%	-	-	-	-	-

¹ ESG data is sourced from MSCI at the security level and ESG metrics are calculated by FE FundInfo, replicating the MSCI methodology, using the underlying holdings of the portfolio. For more details, please see MSCI's methodology www.msci.com

² Carbon Characteristics are calculated by Invesco using ISS classifications at the security level. Latest climate dataset available is as of 2022.

³ Comparator: We are comparing to MSCI World Index (Net Total Return).

 $^{^{\}rm 4}$ The ESG rating distribution table does not include cash positions and therefore may not total 100%.

Climate Based Evelusion 5	Fund
Climate-Based Exclusions ⁵	runu
Thermal Coal Extraction	Yes
Thermal Coal Power Generation	Yes
Unconventional Oil and Gas	Yes
Oil and Gas (Conventional)	Yes
Chemicals of Concern	No
Nuclear Power	Yes

Non-Climate-Based Exclusions ⁵	Fund
Controversial Weapons	Yes
Tobacco	Yes
UN Global Compact Status	Non- Compliant
Nuclear weapons outside the Non-Proliferation Treaty	Yes
Recreational Cannabis	Yes
Military Contracting	Yes
Civilian Firearms	Yes
Adult Entertainment	Yes
Gambling	Yes
Alcohol	Yes

Responsible Investment Approach	Yes	No	N/A
ESG Integration	✓		
Negative Screen / Positive Allocation	✓		
Sustainable Investments	✓		
Impact Fund		✓	
Engagement	✓		
Voting (Equities only)	✓		

⁵ Exclusion Criteria

The exclusion criteria may vary depending on the activity from zero tolerance to exclusions based on % of revenue. For further details on the revenue threshold applied to specific exclusions please refer to the Sustainability-related disclosures on the website of the Management Company. www.invescomanagementcompany.lu

Exclusion criteria definitions are as follows:

Thermal Coal Extraction: The company extracts thermal coal.

Thermal Coal Power Generation: The company generates electricity from thermal coal.

Unconventional Oil and Gas: The company is involved in oil and gas exploration in the Arctic and/or extracts oil sands and/or is involved in shale energy exploration/production.

Oil and Gas (Conventional): The company is involved in oil and gas exploration and production.

Chemicals of Concern: The company produces chemicals which are banned by the three international conventions: UNEP Stockholm Convention, OSPAR Convention, the Montreal Protocol on Substances that Deplete the Ozone Layer.

Nuclear Power: The company generates power from nuclear sources or derives revenue from developing products or services that support the nuclear power industry.

Controversial Weapons: Companies that have been identified as having ties to controversial weapons, including cluster munitions, landmines, biological weapons, depleted uranium weapons, blinding laser weapons, incendiary weapons and/or not detectable fragments.

Tobacco: The company manufactures tobacco products and/or supplies tobacco-related products/services.

UN Global Compact Status: Companies that have been identified as "non-compliant" under the United Nations Global Compact by Sustainalytics.

Nuclear Weapons Outside the Non-Proliferation Treaty: The company is involved in the manufacture of nuclear weapons or their taylor made components AND these weapons are distributed to a country that is not a declared nuclear power under the Treaty on the Non-Proliferation of Nuclear Weapons.

Recreational Cannabis: The company is involved in or has ties to revenue from recreational cannabis.

Military Contracting: The company derives revenue from the manufacturing of weapons / weapon components or from providing tailor-made products or services to the army or the defense industry.

Civilian Firearms: The company derives revenue from the manufacturing of small arms designed and marketed for the civilian market. This includes the manufacturing and retail of civilian firearms.

Adult Entertainment: The company derives revenue from adult entertainment. This includes sex shops, producers of adult movies, cinemas that show adult movies, adult entertainment magazines, and the broadcasting of adult entertainment

Gambling: The company derives revenue from gambling. This includes companies that own casinos, offer bookmaking or online gambling, or manufacture gambling products (e.g. slot machines), etc.

Alcohol: The company derives revenue from alcoholic beverages. This includes producers as well as distributors or owners of retail stores that sell alcoholic beverages.

Responsible Investment Approach definitions are as follows:

ESG Integration: The process of including ESG factors in the fundamental financial analysis of companies and investments.

Negative Screen / Positive Allocation: A process that either excludes a portion of the investment universe that score badly on ESG criteria, focuses upon companies engaged in positive activities for the community or natural world, such as recycling, education or public transport or a combination of both.

Sustainable Investments: An investment in an economic activity that meets the definition of a Sustainable Investment per Article 2 (17) of the SFDR.

Impact Fund: Funds managed with the intention of generating positive, measurable social and environmental impacts, where impact has priority over financial performance.

Engagement: The process of communicating with representatives of a company as a shareholder with the aim of improving their behaviour and policies.

Voting (Equities only): Also known as Proxy Voting, it is a form of voting whereby the fund manager casts votes on behalf of their mutual fund shareholders on a variety of issues, that may include the election of board members, merger or acquisition approvals, or approving a stock compensation plan.

Glossary

ESG Characteristics: Environmental, social, and governance (ESG) information is a critical part of corporate and investment strategy and embedding material sustainability considerations into corporate and investment decisions is integral to long-term success from both financial and sustainability perspectives.

MSCI ESG Fund Rating: The Fund's ESG rating is designed to assess the resilience of the fund's aggregate holdings to long-term, financially relevant ESG risks and should facilitate the ability to rank or screen mutual funds and ETFs on a AAA to CCC ratings scale. This rating aims to provide fund level transparency and measures the ESG characteristics of the total portfolio. It is calculated as a direct mapping of MSCI ESG Quality Scores to letter rating categories. ESG Leaders are holdings with an ESG rating of AAA or AA (best in class), and ESG Laggards are holdings with an ESG rating of B or CCC.

MSCI ESG Quality Score: Calculated as the weighted average of the underlying holding's ESG scores, excluding any underlying holding where this information is not available. It is provided on a 0-10 scale, with 0 and 10 being the respective lowest and highest possible scores. MSCI scores underlying holdings according to their exposure to and management of key ESG issues, which are divided into three pillars: environmental, social and governance.

- Environmental Pillar Score: Provides an assessment of environmental factors including emissions, carbon footprint, fossil fuel usage and sustainable opportunities.
- Social Pillar Score: Relates to the operating environment of an underlying holding, including labour management, product liabilities, and health and safety.
- Governance Pillar Score: Provides an assessment of risk and management practices related to Corporate Governance and Corporate Behaviour.

ESG % Coverage: The percentage of the fund and comparator where MSCI ESG Research data is available.

Financed Emissions: Measure the greenhouse gas emissions associated with the investment. This figure represents the absolute overall exposure of the fund and is dependent on AUM, hence an increase in the AUM will cause the finance emissions to increase and vice versa. The fund AUM is used to calculate the Comparator's financed emissions which will also increase or decrease depending on the AUM size.

Scope 1: Covers direct emissions from owned or controlled sources.

Scope 2: Covers indirect emissions from the generation of purchased electricity, steam, heating and cooling consumed by the reporting company.

Scope 3: Includes all other indirect emissions that occur in a company's value chain.

Relative Carbon Footprint: The measure of the impact of activities on the amount of greenhouse gases produced, such as burning fossil fuels. Measured as Scope 1+ 2 Emissions per EUR 1M invested.

Wtd Avg (Weighted Average) Carbon Intensity: The underlying holdings exposure to carbon intensive holdings, calculated as the weighted average of the constituent's intensity metrics: Scope 1 + 2 emissions per EUR 1M revenue for corporates and total country carbon emissions per EUR 1M GDP for government bonds.

% Carbon Coverage (excluding cash): This represents the % weighting of the Fund/Benchmark for which carbon data is available.

References to Regulations

SFDR: Part of the EU's Sustainable Finance Action Plan, the Sustainable Finance Disclosure Regulation aims to promote transparency on sustainability by ensuring that participants in the financial services sector provide consistent information to clients in relation to the sustainability of the products and services they provide.

Important ESG Information

The above information is for illustrative purposes only. Providing this information is not indicative of how or whether ESG factors will be integrated into a fund. Unless otherwise stated in the legal offering documents, the ESG information provided in this document does not change a fund's investment objective or policy or constrain the fund's investable universe. The rating may vary from one rating agency to another. The rating may change over time and is not a guarantee of future performance of the fund.

Certain information © 2024 MSCI ESG Research LLC. Reproduced by permission, no further distribution. This report contains certain information (the "Information") sourced from MSCI ESG Research LLC, or its affiliates or information providers (the "ESG Parties"). The information may only be used for your internal use, may not be reproduced or redisseminated in any form and may not be used as a basis for or a component of any financial instruments or products or indices. Although they obtain information from sources they consider reliable, none of the ESG Parties warrants or guarantees the originality, accuracy and/or completeness, of any data herein and expressly disclaim all express or implied warranties, including those of merchantability and fitness for a particular purpose. None of the MSCI information is intended to constitute investment advice or a recommendation to make (or refrain from making) any kind of investment decision and may not be relied on as such, nor should it be taken as an indication or guarantee of any future performance, analysis, forecast or prediction. None of the ESG Parties shall have any liability for any errors or omissions in connection with any data herein, or any liability for any direct, indirect, special, punitive, consequential or any other damages (including lost profits) even if notified of the possibility of such damages.

The data as represented has in the main been sourced from MSCI and ISS for respective categories. It should be noted that the ratings represented here may not be representative of the rating applied by the investment team as they use their own proprietary rating methodologies to assess the ESG credentials of each issuer. In addition, there are certain asset classes where data coverage per provider is not uniform and does not cover every single issuer. To the extent that MSCI/ISS does not cover a security in the fund, this does not represent that the security is not covered and rated by the investment team. Any holding held by the fund is rated by each investment team using their proprietary rating methodology sourcing information from external sources and unique insight that the teams have into the individual issuers.

