Monthly Factsheet | 31 MARCH 2024

For professional and accredited investors only. Not for further distribution. Marketing communication. Refer to the Fund prospectus, KID/KIID and/or offering documents before making investment decisions.

WELLINGTON MANAGEMENT[®]

Wellington Global Research Equity Fund

USD S Accumulating Unhedged

SUMMARY RISK INDICATOR

| 1 | 2 | 3 | 4 | 5 | 6 | 7 |
|--------|---|---|---|---|-------|---------|
| Lowest | | | | | Highe | st Risk |

Capital at risk: please refer to the bottom of this page for details about the Summary Risk Indicator.

MORNINGSTAR™ RATING*: ★★★★

FUND DETAILS

| Fund Inception: July 1996 |
|----------------------------------|
| Share Class Inception: July 1996 |
| Fund Assets: USD 981.9 million |
| NAV: USD 84.37 |
| Currency Hedging Type: Unhedged |

KEY INFORMATION

Domicile: Luxembourg Regulatory Regime: UCITS Legal Structure: Contractual FCP Dealing Frequency: Daily

Country Registration: Austria, Chile, Denmark, Finland, France, Germany, Iceland, Ireland, Italy, Luxembourg, Netherlands, Norway, Singapore *, South Korea, Spain, Sweden, Switzerland, United Kingdom. ISIN: LU0069024304 *Restricted scheme

FUND CHARACTERISTICS

| Asset-Weighted Market Capitalisation: | USD 565.1 billion |
|--|-------------------|
| Beta (3 Yr): | 0.99 |
| Tracking Risk (3 Yr, Annualised): | 1.8% |
| Turnover: | 64.0% |

FEES AND PRICING

Minimum Investment: USD 1 million Management Fee: 0.50% p.a.

Ongoing Charges Figure *: 0.65%

*The ongoing charges figure excludes Fund transaction costs, except in the case of depositary fees and an entry/exit charge paid by the Fund when buying or selling Shares in another collective investment undertaking. A detailed description of the charges that apply is set out in the section "Charges and Expenses" in the Prospectus. The ongoing charges figure may change over time. Charges applied will reduce the return potential of investments. | If an investor's own currency is different from the currency shown, costs could increase or decrease due to currency or exchange related fluctuations

For more information, please visit www.wellingtonfunds.com

SUMMARY OF INVESTMENT OBJECTIVE AND POLICY

The Wellington Global Research Equity Fund seeks long-term total returns. The Investment Manager will actively manage the Fund against the MSCI World index, seeking to achieve the objective by investing in equity securities worldwide, with a maximum of 50% of the weighted average carbon intensity of the index.

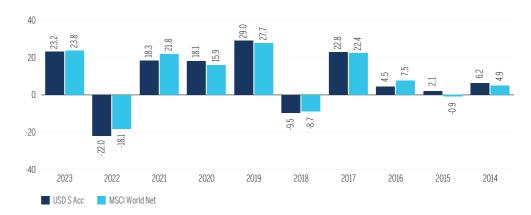
FUND PERFORMANCE (%)

Past performance does not predict future returns.

TOTAL RETURNS NET OF FEES AND EXPENSES

| | YTD | 1 MO | 3 MOS | 1 YR | 3 YRS | 5 YRS | 10 YRS |
|----------------|-----|------|-------|------|-------|-------|--------|
| USD S Acc | 9.7 | 2.5 | 9.7 | 25.5 | 6.2 | 11.0 | 9.0 |
| MSCI World Net | 8.9 | 3.2 | 8.9 | 25.1 | 8.6 | 12.1 | 9.4 |

CALENDAR YEAR RETURNS



DISCRETE ANNUAL PERFORMANCE

| | APR '23 - | APR '22 - | APR '21 - | APR '20 - | APR '19 - | APR '18 - | APR '17 - | APR '16 - | APR '15 - | APR '14 - |
|----------------|-----------|-----------|-----------|-----------|-----------|-----------|-----------|-----------|-----------|-----------|
| | MAR '24 | MAR '23 | MAR '22 | MAR '21 | MAR '20 | MAR '19 | MAR '18 | MAR '17 | MAR '16 | MAR '15 |
| USD S Acc | 25.5 | -9.2 | 5.2 | 56.0 | -10.0 | 2.3 | 14.2 | 15.5 | -4.0 | 8.6 |
| MSCI World Net | 25.1 | -7.0 | 10.1 | 54.0 | -10.4 | 4.0 | 13.6 | 14.8 | -3.5 | 6.0 |

Past results are not necessarily indicative of future results and an investment can lose value. The inception date of the USD S Acc share class is 31 July 1996. | Periods greater than one year are annualised. | If an investor's own currency is different from the currency in which the fund is denominated, the investment return may increase or decrease as a result of currency fluctuations. | Fund returns shown are net of USD S Acc share class fees and expenses. Fund returns shown are net of actual (but not necessarily maximum) withholding and capital gains tax but are not otherwise adjusted for the effects of taxation and assume reinvestment of dividends and capital gains. The index returns, where applicable, are shown net of maximum withholding tax and assume reinvestment of dividends. | Please note the fund has a swing pricing mechanism in place. I if the last business day of the month is not a business day for the Fund, performance is calculated using the last available NAV. This may result in a performance differential between the fund and the index. Source: Fund - Wellington Management. Index - MSCI

FUND MANAGEMENT



Global Industry Analysts 19 years of average experience

Wellington Management Company LLP (WMC) is an independently owned investment adviser registered with the US Securities and Exchange Commission. WMC, along with its affiliates (collectively, Wellington Management), provides investment and investment advisory services to institutions around the world. | This material and its contents may not be reproduced or distributed, in whole or in part, without the express written consent of Wellington Management. Nothing in this document should be interpreted as advice, nor is it a recommendation to buy or sell units in Wellington Management Funds (Luxembourg) or Wellington Management Funds (Luxembourg) III SICAV (the Funds). Investment in the Funds may not be suitable for all investors. The Funds only accept professional clients or investment through financial advisers. Fund units are made available only in jurisdictions where such offer or solicitation is lawfulPlease read the latest Key Investor Information Document (KID)/Key Information Document (KID)/Key Information Document and onficial language), are available at the Funds Transfer Agent State Street Bank International GmbH, Luxembourg Branch, 49. Avenue J. F. Kennedy L. 1355 Luxembourg and from www.Wellington.com/KIDs. The Funds are authorised and regulated as a UCITS scheme by the Commission de Surveillance du Secteur Financier. Complaints can be submitted to the Complaints Officer at WELLINGTON LUXEMBOURG S. à r.1, 33 avenue de la Liberté, L. 1931 Luxembourg, the complaint procedure is also available free of charge at thisC10 address. In addition, the CSSF is acting as an out-of-court resolution body. The Fund may decide to terminate marketing arrangements for shares in an EU Member State by giving 30 working days' notice. | In Switzerland, the Fund offering documents can be obtained from the local Representative and Paying Agent, BNP Paribas Securities Services, Selnaustrasse 16, 8002 Zurich, Switzerland. The Porspet user a evailable in English, French and Swiss French. In Switzerland, the fund offering documents

WHAT ARE THE RISKS?

CAPITAL: Investment markets are subject to economic, regulatory, market sentiment and political risks. All investors should consider the risks that may impact their capital, before investing. The value of your investment may become worth more or less than at the time of the original investment. The Fund may experience a high volatility from time to time CURRENCY: The value of the Fund may be affected by changes in currency exchange rates. Unhedged currency risk may subject the Fund to significant volatility

EMERGING MARKETS: Emerging markets may be subject to custodial and political risks, and volatility. Investment in foreign currency entails exchange risks.

EQUITIES: Investments may be volatile and may fluctuate according to market conditions, the performance of individual companies and that of the broader equity market.

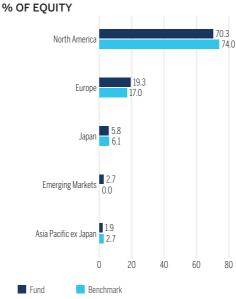
HEDGING: Any hedging strategy using derivatives may not achieve a perfect hedge.

MANAGER: Investment performance depends on the investment management team and their investment strategies. If the strategies do not perform as expected. if opportunities to implement them do not arise, or if the team does not implement its investment strategies successfully; then a fund may underperform or experience losses.

SUSTAINABILITY: A Sustainability Risk can be defined as an environmental, social or governance event or condition that, if it occurs, could cause an actual or potential material negative impact on the value of an investment.

Before subscribing, please refer to the Fund offering documents/prospectus for further risk factors and pre-investment disclosures. For the latest NAV, please visit www.fundinfo.com

REGIONAL DISTRIBUTION



Totals may not add up to 100% due to rounding.

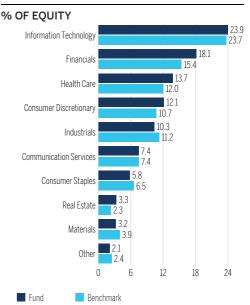
TOP 10 HOLDINGS

| COMPANY NAME | MARKET | INDUSTRY | % OF EQUITY |
|------------------------|---------------|-------------------------------------|-------------|
| Amazon.com Inc | United States | Consumer Discretionary Dst & Retail | 5.0 |
| Microsoft Corp | United States | Software & Services | 4.7 |
| Apple Inc | United States | Technology Hardware & Equipment | 3.4 |
| NVIDIA Corp | United States | Semiconductors, Semiconductor Eqpmt | 2.9 |
| Alphabet Inc | United States | Media & Entertainment | 2.8 |
| JPMorgan Chase & Co | United States | Banks | 2.0 |
| TJX Companies Inc | United States | Consumer Discretionary Dst & Retail | 1.6 |
| Advanced Micro Dvcs | United States | Semiconductors, Semiconductor Eqpmt | 1.5 |
| Adobe Inc | United States | Software & Services | 1.5 |
| Alimentation Couche | Canada | Consumer Staples Dst & Retail | 1.2 |
| Total of Top 10 | | | 26.6 |
| Number of Equity Names | 178 | | |

The individual issuers listed should not be considered a recommendation to buy or sell. The weightings do not reflect exposure gained through the use of derivatives. Holdings vary and there is no guarantee that the Fund currently holds any of the securities listed. Please refer to the annual and semi-annual report for the full holdings.

In the following countries, this material is provided by: Canada: Wellington Management Canada ULC, a British Columbia unlimited liability company registered in the provinces of Alberta, British Columbia, Manitoba, New Brunswick, Newfoundland and Labrador, Nova Scotia, Ontario, Prince Edward Island, Quebec, and Saskatchewan in the categories of Portfolio Manager and Exempt Market Dealer. UK: Wellington Management International Limited (WMIL), authorised and regulated by the Financial Conduct Authority (Reference number: 208573), Europe (ex. UK and Switzerland): marketing entity Wellington Management Europe GmbH which is authorised and regulated by the German Federal Financial Supervisory Authority (Barin). Shares of the Fund may not be distributed or marketed in any way to German retail or semi-professional investors if the Fund is not admitted for distribution to these investor categories by BaFiin. In Spain CNMV registration number 1182 for Wellington Management Funds (Ireland) plc. Dubai: Wellington Management (DIFC) Limited (WM DIFC). The extent this document relates to a financial product, such financial product is not subject to any form of regulation or approval by the DFSA. The DFSA has no responsibility for reviewing or verifying any prospectus or the accessibility for reviewing or verifying any prospectus or the reviewed the document relates a financial product, such has document and the accessibility for the visces tave and related to with the information approved by the DFSA. The DFSA has no responsibility for eviewing or verifying any prospectus or approval by the DFSA. The DFSA has no responsibility for eviewing or verifying any prospectus or the accessibility for the vertifying any prospectus or the second tave accessibility for the vertifying any prospectus or the second tave accessibility for tave to the this document and tave acces Services Authority (²DFSA^{*}). To the extent this document relates to a financial product, such financial product is not subject to any form of regulation or approval by the DFSA. The DFSA has no responsibility for reviewing or verifying any prospectus or other documents in connection with any financial product to which this document may relate. The DFSA has not approved this document or any other associated documents on taken any steps to verify the information set out in this document reprospective prospective prochasers should conduct their own due diligence on any such financial product. If you do not understand the contents of this document regulated activities. Wellington Management Hong Kong Limited (WM Hong Kong), a corporation licensed by the Securities and Futures Commission to conduct Type 1 (dealing in securities), Type 4 (davining on securities), and Type 9 (asset management) regulated activities. Wellington Management (Shanghai) Limited (WPFM), which is an unregulated entity incorporated in China, is a wholly-owned subsidiary of WPFM and is registered as a private fund management Association of China to conduct qualified domestic limited partnership and management activities. Mainland China: WPFM, WGPFM, or WMHK (as the case may be), Singapore: Wellington Management Singapore Pte Ltd (WM Singapore) (Registration Number 201415544E), regulated by the Monetary Authority of Singapore: Wellington Management Association of China to conduct qualified domestic limited partnership and management activities. Mainland China: WPFM, WGPFM, or WMHK (as the case may be), Singapore: Wellington Management activities and deal in capital markets products, and is an exempt financial aloxier. Australia: Wellington Management Association (Xengha) is a networt of this material or use solely by wholesale clients (as defined in the Corporations Act 2001). Japan: Wellington Management Australia: Wellington Management Australia Pte Ltd (WM Alapar) (Registration Number 1996044827R) is registered as a financial aloxier. Aus

SECTOR DISTRIBUTION



Totals may not add up to 100% due to rounding.