# GAM Star Asian Equity Ordinary GBP Acc

Marketing Material - Data as of 29.02.2024 NAV per share GBP 2.4656

# **Fund description**

#### Investment objective and overview

The investment objective of the Fund is to achieve long term capital appreciation. The Fund seeks to achieve this objective by investment in primarily in quoted securities which are issued by public companies with principal offices or significant business activities in the Asian region, excluding Japan (up to 40% of net assets may also be in frontier markets).

The Fund invests in a broadly diversified equity universe and seeks opportunities for returns wherever they exist.

The Fund gives investors easy access to the emerging markets. Many of these countries may offer attractive potential returns in various asset

The objective is to identify the potential investments that, in the Investment manager's opinion, are attractive and could generate positive

A highly qualified and experienced management team actively manages the Fund on the basis of a fundamental valuation approach

Capital at Risk: all financial investments involve an element of risk. Therefore, the value of the investment and the income from it will vary and the

Currency Risk - Non Base Currency Share Class: non-base currency share classes may or may not be hedged to the base currency of the Fund. Changes in exchange rates will have an impact on the value of shares in the Fund which are not denominated in the base currency. Where hedging strategies are employed, they may not be fully effective.

Equity: investments in equities (directly or indirectly via derivatives) may be subject to significant fluctuations in value.

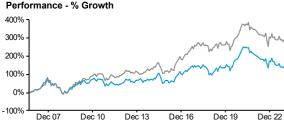
Market Risk / Emerging Markets: emerging markets will generally be subject to greater political, market, counterparty and operational risks.

Special Country Risk / China: changes in China's political, social or economic policies may significantly affect the value of the Fund's investments. China's tax law is also applied under policies that may change without notice and with retrospective effect.

List Not Exhaustive: This list of risk factors is not exhaustive. Please refer to the relevant Fund's Prospectus.

### **Fund performance**

Performance in %		Cumulative						Annualised		
	YTD	1M	3M	1Y	3Y	5Y	Since launch	3Y	5Y	Since launch
Fund	0.33	6.53	1.12	-8.88	-30.01	14.22	146.56	-11.19	2.69	5.29
Benchmark	0.62	6.31	3.43	0.43	-15.05	15.00	303.80	-5.28	2.83	8.29
Rolling performance										
Feb - Feb (%)		2019 - 2020		2020 - 2021		2021 - 2022		2022 - 2023	20	023 - 2024
Fund		12.72		44.77		-16.01		-8.54		-8.88
Benchmark		4	1.39	2	9.69	-10	).85	-5.13		0.43
D. f		Fund eteriories*								



#### Fund statistics

Statistic	Fund	Benchmark
Annualised standard deviation (%)	16.71	15.72
Beta	1.04	n.a.
Correlation	0.98	n.a.
Sharpe ratio**	-0.86	-0.50
Tracking error (%)	3.62	n.a.
* Computed over 3 years		
**Risk free rate is Average GBP 1 Month Deposit Rate		

# Calendar year performance in %



# Risk profile

Lower risk			Hi	gher risk
Typically lower rewards	rewards Typically higher re			
1 2 3	4	5	6	7

#### **Fund facts**

Fund management company: GAM Fund

Management Limited

Investment management company: GAM Hong Kong Limited, GAM Investment Management

(Switzerland) AG

Fund managed by: Jian Shi Cortesi Legal structure: PLC (IE)

Domicile: Ireland
Benchmark: MSCI AC Asia ex Japan in GBP Net

Total Return

IA Sector: Asia Pacific Excluding Japan Inception date of the fund: 28.08.2006 Inception date of the class: 28.08.2006 Total fund assets: GBP 12.73 m Base currency of the class: GBP Currency hedging: not hedged against base

currency

Min investment of the class: GBP 6,000

Dealing day: Daily

Subscriptions (Cut off): Daily (Notice 1 BD 10:00

Redemptions (Cut off): Daily (Notice 1 BD 10:00

Investment manager and sponsor fees: 1.35%

Please see the current fund prospectus for further details on fees and charges Ongoing charge: 1.89%, 31.12.2023 ISIN: IE00B1D7Z542

Bloomberg: GAMAEGB ID SEDOL: B1D7Z54 Valoren: 2659074 WKN: A0LAXL Data sources: RIMES

# **Contact details**

**GAM Fund Management Limited** Dockline,

Mayor Street, IFSC, Dublin, Ireland

Freephone: 0800 919 927 (UK only) Tel: +353 (0) 1 6093927

Fax: +353 (0) 1 6117941

For updates on this fund see www.gam.com. Access may be subject to certain restrictions

# Key to charts and tables:

Fund: GAM Star Asian Equity Ordinary GBP Acc Benchmark: MSCI AC Asia ex Japan in GBP Net Total Return

Past performance is not an indicator of future performance and current or future trends. The performance values refer to the net asset value and are calculated without the commission and costs incurred on issue, redemption or swapping (e.g. transaction and custody costs of the investor). The fund does not include the security of capital which is characteristic of a deposit with a bank or building society. The indications are based on figures denominated in GBP. If this currency is different from the currency of the country in which the investor is resident, the return may increase or decrease as a result of currency fluctuations. Indices cannot be purchased directly

Before subscribing, please read the prospectus and the KIID which are available at www.gam.com or from your distributor.

Benchmark: Until 01.01.2020 MSCI AC Far East ex Japan Index.



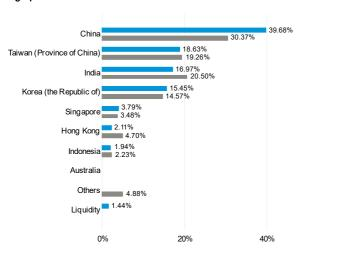


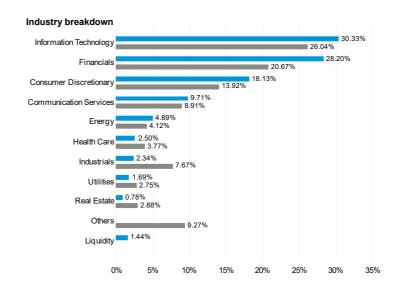
#### Asset allocation

### Top 10 holdings

Name	% of Fund
Taiwan Semiconductor Manufacturing Co Ltd	9.70
Samsung Electronics Co Ltd	5.83
Reliance Industries Ltd	4.89
New Oriental Education & Technology Group Inc	3.63
Tencent Holdings Ltd	3.28
Infosys Ltd (ADR)	3.08
Wipro Ltd (ADR)	2.87
HDFC Bank Ltd (ADR)	2.54
PDD Holdings Inc (ADR)	2.38
Yuanta Financial Holding Co Ltd	2.33
Total	40.53

#### Geographic breakdown





# Key to charts and tables:

Fund: GAM Star Asian Equity Ordinary GBP Acc Benchmark: MSCI AC Asia ex Japan in GBP Net Total Return

Allocations and holdings are subject to change. Geographic breakdown is classified using country of risk. Past performance is not an indicator of future performance and current or future trends.

60%

# Glossary

Ongoing charge: the ongoing charge is a measure of the annual expenses incurred by a fund and is expressed as a percentage. It allows an accurate comparison of the costs of funds from different companies to be made.

companies to be made.

Risk rating: The summary risk indicator is a combination of a market risk measure and credit risk measure. The market risk measure is based on an annualized volatility measure, calculated over the last 5 years of history if available. Where 5 years' performance history is not available the data is supplemented by proxy fund, benchmark data or a simulated historical series as appropriate. This profile is determined using historical data, as such may not be a reliable indication for the future risk profile. The credit risk measure is assessing credit and concentration risk within the portfolio. The indicators are not guaranteed and may shift over time. The lowest category does not mean 'risk free'.

# Important legal information

Source: GAM, unless otherwise stated. (Where applicable and, unless otherwise noted, performance is shown net of fees, on a NAV to NAV basis), GAM has not independently verified the information from other sources and GAM gives no assurance, expressed or implied, as to whether such information is accurate, true or complete. This document is not infended for distribution to or use by persons or entities with nationality of or with their residence, domical or registered office in a State or Country in which such distribution, publication, making available or use is contrary to laws or other responsibility for the further use of fund descriptions contained in this document lies solely with the intermediary. Nothing contained herein constitutes investment, legal, tax or other advice, nor is it to be solely relied on in making an investment or other decision. This document qualifies as an arketing material. The views expressed herein are those of the manager at the time and are subject to change. This price of shares may go down as well as up and the price will depend on fluctuations in financial markets outside GAM's control. As a result an investor may not get back the amount invested. Past performance is not indicative of future performance and reference to a security is not a recommendation to buy or sell that survey. All contains are the content of the current prospectus, the collective investment agreement (contractual funds), the articles of association/investment agreement (contractual funds), the articles of association/investment agreement (contractual funds), the articles of association/investment registeration under the survey of the current prospectus, the collective investment agreement (contractual funds) and the current prospectus, which is a serie of the survey of th



Exchange AB, Linnégatan 9-11, SE-114 47 Stockholm or on the internet at www.gam.com. UK: As far as UCITS domiciled in Ireland described herein are recognised schemes under section 264 of the Financial Services and Markets Act 2000: Copies of the legal documents can be obtained in English, free of charge, from the Facilities Agent GAM Sterling Management Limited, 8 Finsbury Circus, London EC2M 7GB (authorised and regulated by the FCA) or on the internet at www.gam.com. Investments in the funds are not protected by the Financial Services Compensation Scheme. ITALY: This document shall not be used as advertising material for public distribution or any other kind of public offering of the funds, their sub-funds or share categories. The Prospectus, the Key Investor Information Document - KIID, the annual, the semi-annual reports as well as the subscription form and the Italian distribution partners'list of each subfund are not included in the above mentioned restriction. The English version of the prospectus and the Italian distribution partners'list of each subfund are not included in the above mentioned restriction. The English version of the prospectus and the Italian distribution partners'list of each subfund are not included in the above mentioned restriction. The English version of the prospectus and the Italian distribution partners'list of each subfund are not included in the above mentioned restriction. The English version of the prospectus and the Italian distribution partners'list of each subfund are not included in the above mentioned restriction. The English version of the prospectus and the Italian distribution partners'list of each subfund are not included in the above mentioned restriction. The English version of the prospectus and the Italian distribution of the funds mentioned herein are not registered for public sale or private placement (except for some of the funds mentioned herein are not registered for public sale or private placement (except for some of the funds mentioned herein are not regi